

# AUDIO & VIDEO DOOR ENTRY SYSTEMS

#### **CATALOGUE**

DOOR ENTRY SOLUTIONS FOR SINGLE HOUSES AND MULTI-RESIDENTIAL BUILDINGS







### Specialists in Video Door Entry Systems

BTicino, introduces a complete range of products and systems capable of meeting all application and building requirements. From single homes to larger buildings and multi-residential complexes. BTicino offers the right solution to satisfy both the professional and the end user.



#### Index 4-5 Offer Different solutions for different applications overview 6-19 PLUG-IN EASY KIT Connected (two wires) KITS ESSENTIAL KIT (four wires) 14 20-26 **PROFESSIONAL** The FULL EXPANDABLE solution 20 24 Single home VIDEO KITS (two wires) 25 Single home AUDIO KITS (two wires) Analogue AUDIO KITS 26 27-85 2 Wires 28 System overview System | Entrance panels range 33 Internal units range 54 80 System accessories range 86-98 D45 The main devices 88 System | Entrance panels range 90 91 Internal units range 92 System accessories range Pre-sale software

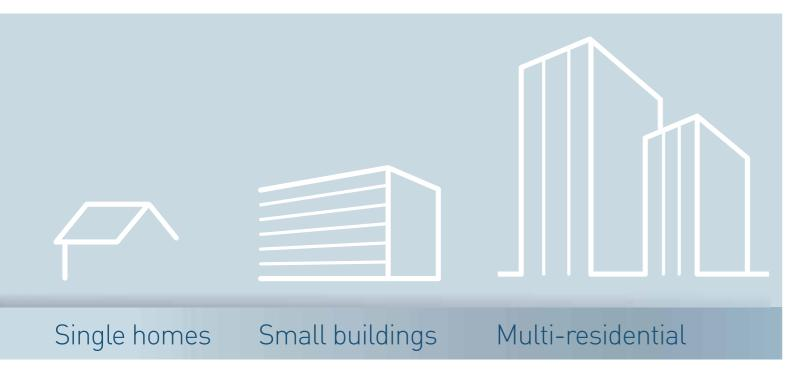
2 DOOR ENTRY SYSTEMS CATALOGUE 3

• www.bticino.com





From single homes to large buildings



■ Different types of construction mean different types of offers

#### PLUG-IN KITS



#### PROFESSIONAL KITS





- ONE OR TWO FAMILY HOMES
- FIT-AND-FORGET SOLUTIONS
- BASIC FUNCTIONS
- PLUG-IN POWER SUPPLY (DIRECT MAINS CONNECTION)



- ONE OR TWO-FAMILY HOMES
- READY MADE SOLUTIONS
- FULLY EXPANDABLE
- ENHANCED FUNCTIONS

#### 2 WIRE SYSTEM

for small buildings









- SMALL BUILDINGS/HOMES
- EASY AND QUICK TO INSTALL
- MAXIMUM VERSATILITY
- PERFECT FOR REFURBISHMENTS



- LARGER BUILDINGS AND COMPLEXES
- HIGH PERFORMANCES
- LONG DISTANCES AND HIGH NUMBER OF APARTMENTS
- INTEGRATED SECURITY FUNCTIONS

| DOOR ENTRY SYSTEMS | CATALOGUE | 5





#### **ESSENTIAL KIT**

"cost-effective" solutions

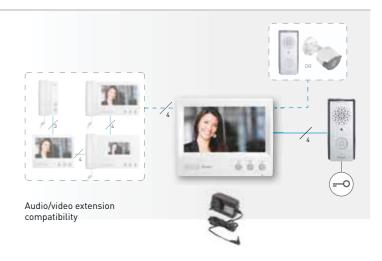


#### Hands-free and handset audio and video kit comprising:

- a wall-mounted metal entrance panel with LEDs for the illumination of the field of view
- a video colour display internal unit with plug-in power supply

#### MAIN FEATURES:

- 4 Wires (video system)
- Installation flexibility (plug-in power supply)
- Expandability with additional internal units, entrance panel or CCTV camera (Coaxial)



- Easy installation
- Expandability with additional internal units, entrance panel and CCTV camera (Coaxial)
- 2 Wires and 4 Wires available solutions
- Door lock release key and intercom functions
- Connected Wi-Fi solutions





#### EASY KIT CONNECTED

"very simple" solutions

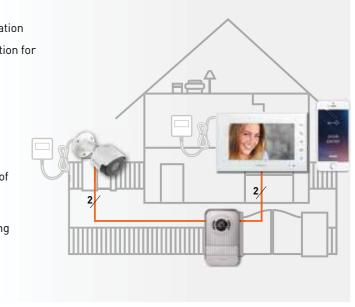


#### Hands-free video kit comprising:

- a wall-mounted metal entrance panel (rainshield included) equipped with a colour camera and a LED lamp for the illumination of the field of view.
- a video colour display internal unit (plug-in power supply included).

#### MAIN FEATURES:

- Easy, simple and quick installation
- SMART Wi-Fi connected solution for your security
- 2 non-polarised wires for an error-proof connection
- Practical and functional: hands-free solutions enabling dialogue while moving freely
- High-resistant 'and' waterproof metal entrance panels
- One family installation. Easy switch to two families by adding the additional internal unit
- Expandability with additional internal units, entrance panel and CCTV camera (Coaxial).



6 DOOR ENTRY SYSTEMS CATALOGUE 7



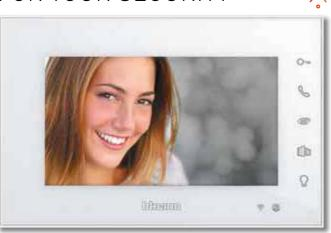


## EASY KIT Connected




#### **EASY KIT** CONNECTED

SMART SOLUTION FOR YOUR SECURITY






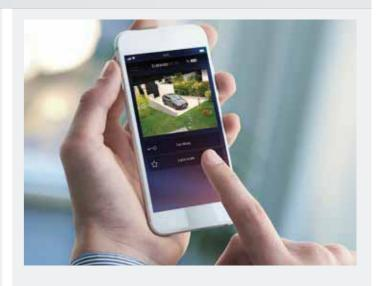




#### THE ADVANTAGES OF A CONNECTED SYSTEM



**Answer and open the door** from your sofa or when you are away from home



**Open the gate** without using the keys when you get home



**Don't miss a delivery** take calls and open the gate, wherever you are



**Video surveillance** see what is happening outside the home

8 DOOR ENTRY SYSTEMS CATALOGUE 9

• www.bticino.com



#### 2 WIRES SOLUTIONS

# EASY KIT Connected 2 WIRES



With a single APP you can answer calls wherever you are and view the images of all the cameras connected to the system, even those of Netatmo











DOOR ENTRY

Compatible with Netatmo

Video internal unit compatible

Smart Outdoor cameras.

with NETATMO Smart Indoor and

Video entrance panel







**NETATMO** Smart Outdoor Camera

0 DOOR ENTRY SYSTEMS CATALOGUE 11

⚠ WWW.BTICINO.COM





#### **EASY KIT - CONNECTED** SOLUTIONS

#### START YOUR KIT...



- Call forwarding on smartphone
- Wi-Fi connected
- 7" colour LCD display
- Internal unit with black finish
- Hands-free communication modality
- Lights activation
- Additional CCTV camera (Coaxial)
- Entrance panel can call 2 apartments
- Integration with NETATMO's Smart Outdoor and Indoor Cameras

#### BUILD ON YOUR KIT

PLUG-IN EASY KIT can be expanded up to a maximum of 3 internal units and one additional entrance panel or CCTV camera (Coaxial) for each apartment. Only one easy kit connected per home can be installed.



#### **BTICINO BRAND KITS**

**PLUG-IN "EASY"** 2 WIRES





331860



Pack	ltem	7" white finish connected video kit
		Complete video kit  ONE Family two wires colour WI-Fi connected video kits with wall mounted entrance panel. Metal finish entrance panel with rainshield, colour wide angle camera and LED for the night illumination of the field of view. Entrance panel can be easily adapted for two family houses.  An external CCTV colour camera (Coaxial) can be directly connected to the entrance panel.  Wi-Fi connected handsfree 7" screen internal unit with PLUG-IN power supply included. The system can be expanded up to 3 traditional handsfree internal units.  Thanks to the Wi-Fi connection, you can associate the video internal unit to the Door Entry Easy Kit App (available for Android and iOS). You can manage by the App the main video internal unit functions (receiving calls, opening the door lock, view the cameras).  The system is fully interoperable with Netatmo cameras for greater security outside and inside the house.
1	318013	7" White finish connected video kit with Australian standard PLUG-IN
1	332853	Additional video internal units Connected 7" white finish additional internal unit 7" with Australian standard PLUG-IN. NOTE: maximum one connected screen per installation
1	331860	Additional video entrance panel Video entrance panel with rainshield

| DOOR ENTRY SYSTEMS | CATALOGUE | 13 12 WWW.BTICINO.COM

**b**ticino





#### **ESSENTIAL** SOLUTIONS

#### START YOUR KIT..




- 7" Hands-free and Handset kits
- Modern and trendy design
- Compact, discrete and robust entrance panels with rainshield
- Extended security thanks to the additional CCTV camera (Coaxial)

#### BUILD ON YOUR KIT

All ESSENTIAL KITS can be expanded up to a maximum of 5 internal units. Video kits can be expanded with dedicated video and audio internal units and up to one additional entrance panel or an external CCTV camera (Coaxial).





#### **BTICINO BRAND**









**b**ticino

315512



ONE-FAMILY 4-wires colour video hands-free or handset kit, wall mounted with internal power supply, expandable up to 4 additional Internal Units and up to 1 additional External Panel or an External Camera (NTSC or PAL), offering the following functions: call, intercom, door lock activation, image cycling. Composed of a hands-free or a handset Video Internal Unit, with a 7" colour display and 12 ringtones, signaling LED and MUTE function; and a discrete Zamak Entrance Panel, with rain-shield, microphone and speaker volume adjustments,	Pa	Pack Item
colour camera and LED for enhancing lighting in the visual field.		1
1 315512 7" Hands-free video kit		1 315512

Pa	ck	Item	Additional 7" Video Internal Units
	1	330852	Colour video hands-free additional Internal Unit, recommended to expand a ONE FAMILY BASIC 4-wires Video Kit, wall mounted with internal power supply, a 7" colour display and 12 ringtones, signaling LED and MUTE function, offering the following functions: call, intercom, door lock activation, image cycling.
			Additional Video Entrance Panel
	1	330560	Additional Zamak Entrance Panel, recommended to expand a ONE FAMILY BASIC 4-wires Video Kit, wall mounted with embedded rain-shield, microphone and speaker volume adjustments, colour camera and LED for enhancing lighting in the visual field.
			Angle Bracket accessory
	1	330660	Accessory for the installation of the External Panels BT-330560 - BT-330460 to adjust its visual field by a 30°-angle, to the right or to the left.

DOOR ENTRY SYSTEMS | CATALOGUE | 15



#### 4 WIRES SOLUTIONS

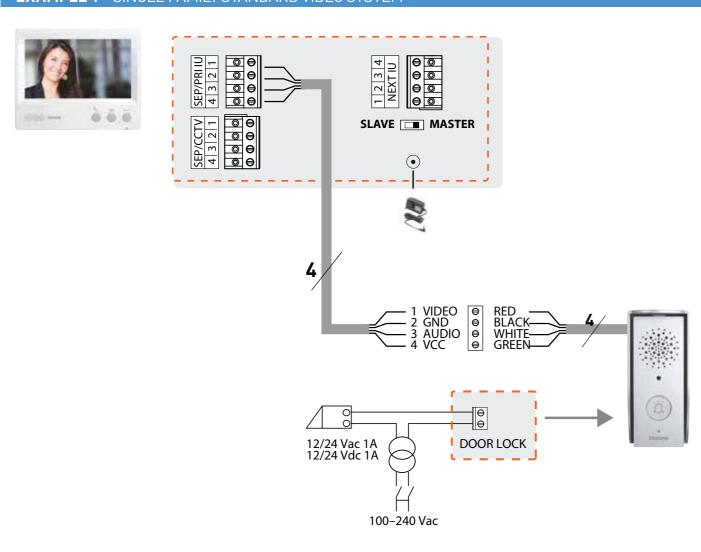
### ESSENTIAL 4 WIRES

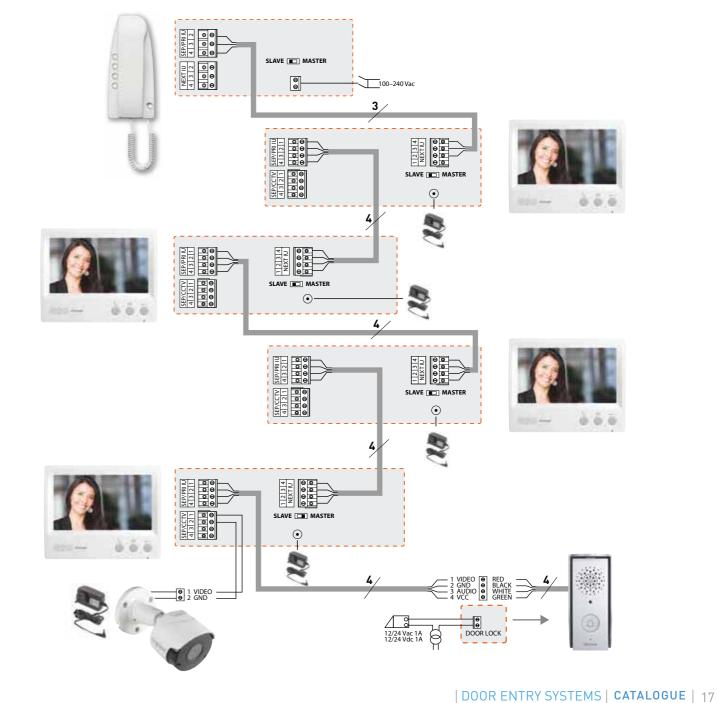
#### **WIRING DIAGRAMS**



#### **EXAMPLE 1** - SINGLE FAMILY STANDARD VIDEO SYSTEM

**EXAMPLE 2** - SINGLE FAMILY VIDEO SYSTEM - MAXIMUM EXPANSION WITH CAMERA







### EASY KIT<sub>2</sub> WIRES

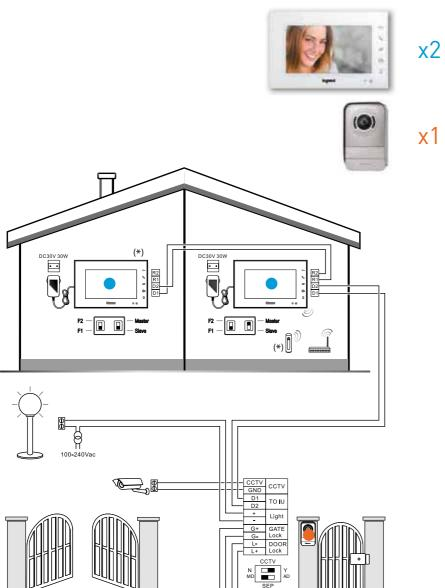
#### **WIRING DIAGRAMS**

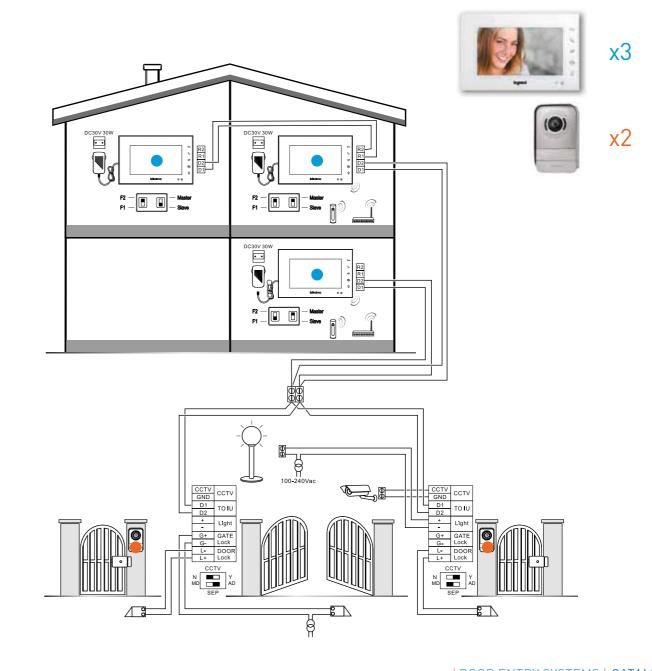


**EXAMPLE 2** - MULTI FAMILY VIDEO SYSTEM KIT



**EXAMPLE 1** - SINGLE FAMILY STANDARD KIT









# THE "FULL EXPANDABLE" SOLUTION

- The 2-wire technology allows maximum flexibility and expandability
- From basic functions to advanced functions such as call redirection on smartphone, video door entry answering machine, Netatmo cameras integration, intercom and door opening with badge
- Modular DIN-rail power supply
- Include a manual with all the technical information required for the installation, connection, features and expansion possibilities.



# EXPANSION Expand these kits with other devices such as additional entrance panels, internal units, cameras, and home automation devices. AUDIO KITS VIDEO KITS VIDEO KITS

### **SUITABLE FOR SINGLE HOME STANDARD - HIGH LEVEL APPLICATIONS** Video internal unit compatible Compatible with with NETATMO Smart Indoor Netatmo and Smart Outdoor cameras. Netatmo **Smart Outdoor** Call redirection camera on smartphone LINEA 3000 0

with badge

#### PROFESSIONAL KITS

#### SINGLE HOME KITS











PROFESSIONAL SOLUTIONS







#### 364614

















#### CLASSE 100X16E - LINEA 3000 CONNECTED **VIDEO KIT**

One-family handsfree kit with: CLASSE 100X16E Wi-Fi connected video indoor unit, handsfree function, inductive loop, 5" LCD display; LINEA 3000 pushbutton panel with with zamak front cover, wide angle colour camera, proximity reader and with a set of coloured key cards and two clear discs for door lock release. Can be configured for one-family and two-family installations. It can manage a maximum of 20 key cards (125 KHz) for the electric door lock release (including the one for the system management). Nameplate lit by white LED. Can be wall or flush installed with specific accessories: (350020) flush mounted box and (343061) flush mounted accessory - to be purchased separately. Can be fitted with rainshield (343051)- to be purchased separately. The pushbutton panel has a protection index IP54protection index against mechanical impact IK10. The video indoor unit has inductive loop function (to enable use by people wearing hearing aids fitted with T selector). It has 2 physical keys for the control of the main functions – answer and end a call – and has 3 touch keys for the control of the main functions - door lock release, staircase light control and entrance panel activation/scrolling - there are further 4 configurable touch keys that perform different functions - e.g. intercom additional door lock activation, generic activations. It has a side lever to adjust:

Colour, brightness and display contrast, audio volume, call tone volume and Wi-Fi configuration. There are call exclusion notification LEDs and Wi-Fi. Also, thanks to the Wi-Fi connection, you can associate the video indoor unit to the Door Entry App (available for Android and iOS). Manage the main video indoor unit functions (receiving calls, opening the door lock, activating the entrance panel/scrolling, firmware updating and additional activations) from the App.

The installation can be made to the wall using the bracket supplied or by using table support accessories (2 x 344692) – to be purchased separately. The device also has Professional Studio (Office) function and must be configured.

364614 Complete one family kit

(Easy switch to two families system by purchasing an additional internal unit - refer to 2 Wires system





#### Home + Security

Wherever you are, you're always connected to home with the Home + Security app. Watch as your smartphone becomes an additional virtual video intercom via which you can speak to visitors and open a gate/door release remotely.

Item	KIT COMPOSITION	Qty
343091	LINEA 3000 Entrance panel	1
344682	CLASSE 100X16E Video internal unit	1
346050	6 DIN System power supply	1
346250	Relay module accessory	1
348260	Set of door lock release badges	1
348261	Set of door lock release clear discs	1

#### PROFESSIONAL KITS

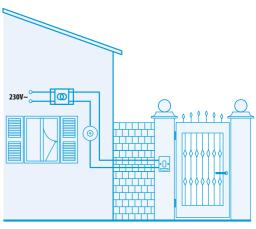
#### **ANALOGUE KITS Audio Kits**



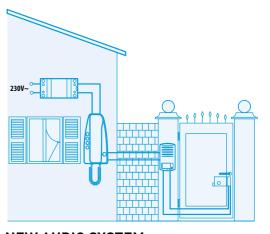


Pack	Item	SPRINT - LINEA 2000 AUDIO HANDSET KIT
1	363811	One-family kit with SPRINT handset and LINEA 2000 pushbutton panel. Analogue technology with 2 wire connection. Devices suitable for wall mounted installation. Expansion possibility using the specific additional handset 331550

Item	KIT COMPOSITION	Qty
-	LINEA 2000 Entrance panel	1
-	SPRINT audio handset	1
336842	2 DIN Transformer	1
	ACCESSORIES	
331550	Specific additional audio handset	



**OLD BELL SYSTEM** 



**NEW AUDIO SYSTEM** 

| DOOR ENTRY SYSTEMS | CATALOGUE | 23 ₩WW.BTICINO.COM ₩WW.BTICINO.COM





## 2 wires 2 system







# 2 Wires 2 System

#### The easiest system offer

The 2 WIRES SYSTEM is the best technology for those cases when TIME SAVING and EASE of INSTALLATION are crucial. Thanks to the non polarised 2

wires system it is in fact possible to install, with the same ease, all kinds of systems, from those for single villas to those for apartment complexes.

This technology is particulary suitable, for example, for:

#### **SMALL AND MEDIUM SIZE SYSTEMS**





SINGLE HOME

#### **RENOVATIONS**

The possibility of using existing cables makes it the ideal solution when refurbishing systems.



Remove the old entrance

panel being replaced.





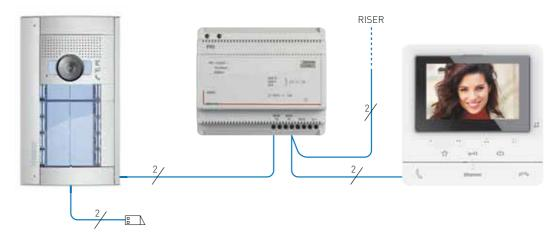




In addition to the extreme simplicity, the system offers

#### **VERY GOOD PERFORMANCE**

	SYSTEM MAIN FEATURES
3900	Apartments
3900	Apartment video entrance panels
39	Risers with indepedent sound mode
5	Handsets per apartment
600 m	Distance between entrance panel and furthest internal unit



2 non-polarised wires for all the system



| DOOR ENTRY SYSTEMS | CATALOGUE | 27 ₩WW.BTICINO.COM

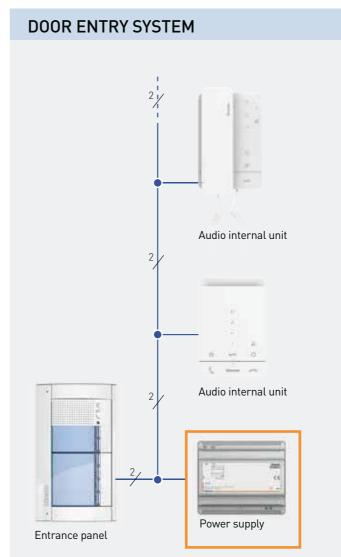


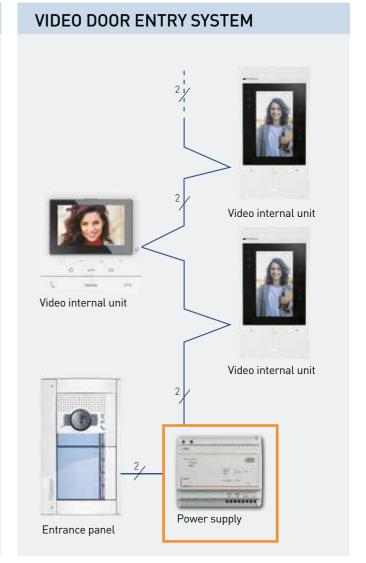




services.

A few accessory devices are needed to make the 2-WIRE systems, as well as the entrance panels and the internal units and/or video internal units.





with your smartphone thanks to the

Home+Security app.





### ENTRANCE panel range

**SFERA** LINEA 3000 LINEA 100 LINEA 300









#### **ENTRANCE PANELS**

#### Overview and features



	Sfera New	Sfera Robur	Linea 3000	Linea 300	Linea 100	
	0					
Audio	•	•	•		•	
Colour video	•	•	•	•		
Finishes / Colours	Finishes / Colours  Allmetal Allwhite Allstreet		Zamak grey Zamak black	Stainless Steel Aluminium	Stainless Steel	
Wall mounted installation	•	•	•	•	•	
Flush mounted installation	•	•	•	•		
Pushbutton call	•	•	•	•	•	
Digital call	•	•			•	
Wide angle camera (1)	•	•	•			
Night & Day camera (2)	•	•				
Control speech synthesis (3)	•	•				
Door lock release with keypad	•	•			•	
Door lock release with key card	•	•	•			
Rainshield	•	•	•		•	
Vandal proof				•		
Protection index	IP54	IP54	IP54	IP54	IP44	
Sturdiness index	Up to IK08	IK10	IK10	IK07	IK08	
Max. number of calls	100 with pushbuttons 4000 with digital call	100 with pushbuttons 4000 with digital call	2	32 with pushbuttons 4000 with digital call	8 with pushbuttons 4000 with digital call	

Horizontal and vertical wide viewing field. Easy to use for children and differently-abled people.
 Night lighting thanks to the IR LED with automatic IR filter. Sharp, perfect images even in limited light conditions.
 Inductive loop and control speech synthesis. Use by people wearing hearing aids. Easy to use for visually impaired people.


#### ENTRANCE PANEL SFERA



**b**ticino



#### 2 DESIGNS



Audio or video pushbutton entrance panel

Call from address book

#### SFERA ROBUR

Sturdy materials and optional flush-mounting boxes providing increased safety and preventing removal of the device







Audio or video pushbutton entrance panel

Digital call

### STYLES

# ONE ELECTRONIC HEART

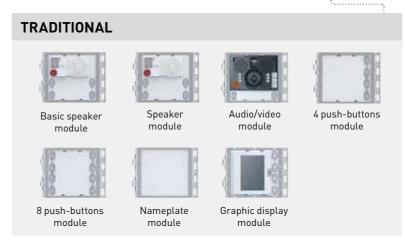
#### 2-wires simplicity, maximum performance

Exceptional audio and video performance as well as fast and simple installation can be achieved with 2-wires technology

- Up to 4000 dwellings
- 20 handsets per dwelling
- Up to 96 video entrance panels
- Operable range of 600 m between entrance panel and internal unit



#### 12 FUNCTIONS





#### DOOR LOCK RELEASE



Keypad module

Badge reader module

#### SFERA NEW

#### Examples to select parts of the system



FINISHES	INSTALLATION TYPE	FLUSH-MOUNTING BOXES RAINSHIELDS (OPTIONAL)			FRAMES/PL/	ATES		DIGITAL FRONT COVERS														
	FLUSH-MOUNTING INSTALLATION	Cat.Nos Pack	Cat.Nos	Pack	Cat.Nos	Pack				Pack			Cat.Nos			Pack						
Allmetal (silver)	A C D E F	350010 1 module	35051 1 module 4 modules	1	35021 1 module	1		Speakers	351000 Basic speaker module (FOR AUDIO SYSTEMS ONLY)  351100 Speaker module	1	35100 Basic speaker module 35110 Speaker module	35101 Basic speaker module 1 push-button  35111 Speaker module 1 push-button	35102 Basic speaker module 2 push-buttons  35112 Speaker module 2 push-buttons	35104 Basic speaker module 2 push-buttons/double row  35114 Speaker module 2 push-buttons/double row	35108 Basic speaker module 4 push-buttons/double row  35118 Speaker module 4 push-buttons/double row	1						
	Flush- mounting box Rainshield  Frame + surround Function	<u> </u>		1		1		buttons	352000 4 push-buttons/ single row	1	<b>35203</b> 3 push-buttons	<b>35204</b> 4 push-buttons	<b>352011</b> 1 push-button	<b>352021</b> 2 push-buttons		1						
	surround Function plate modules Front covers	<b>350020</b> 2 modules	<b>35052 352500</b> 2 modules 6 modules		<b>35022</b> 2 modules			Push-	352100 8 push-buttons/ double row	1	<b>35216</b> 6 push-buttons/double rov	35218 8 push-buttons/double ro		<b>352141</b> ow 4 push-buttons/double row		1						
Allwhite (white)							-		251200			f	Video front co	overs								
0		1		1		1			351200 Audio/video	1	35120 Audio/video	35121 Audio/video 1 push-button	35122 Audio/video 2 push-buttons/double	row		1						
2		<b>350030</b> 3 modules	<b>35053 35059</b> 3 modules 9 modules		<b>35023</b> 3 modules			Cameras	351300 Audio/video with wide angle camera	1	35130 Audio/video wide angle	35131 Audio/video wide angle 1 push-button	35132 Audio/video wide angle 2 push-buttons / double	·row	354000	1						
	INSTALLATION TYPE	SURF	FACE-MOUNTING BOXES		FRAMES/PL	-			352400 Night/day with wide angle camera	1	35240 Night/day with wide angle	e camera			Cable for the connection or several push-button modules L= 470 mm	1						
	SURFACE-MOUNTING INSTALLATION		Cat.Nos	Pack	Cat.Nos	Pack	-		E				Miscellaneous fro	nt covers		-						
Allstreet (grey)	B D E F		B	1	D	1		1	352200 Name plate	1	<b>35220</b> Name plate					1						
0		<b>35061</b> 1 module	<b>35064</b> 4 modules		<b>35021</b> 1 module			Ó	352500 Graphic display	1	<b>35250</b> Graphic display					1						
3			Surface-	Surface	Surface	Surface	Surface	<b>35062</b> 2 modules	<b>35066</b> 6 modules	1	<b>35022</b> 2 modules	1		Miscellaneous	352700 Inductive loop and control speech synthesis	1	35270 Inductive loop-speech syn	thesis				1
	mounting box with in-buit rainshield  plate  rainshield			1		1			353200 Badge reader 353000	1	35320 Badge reader	5.5.1			<b>35230</b> Blanking reader	1						
	CHOOSE YOUR FINISH: Replace the dots in the Cat. No. with eit	<b>35063</b> 3 modules	35069 9 modules		<b>35023</b> 3 modules				Keypad  CHOOSE YOUR FINISH: Replace the dot	1	35300 Numeric keypad	353011 Alphanumeric keypad	I.C., i.b.			1						

₩WW.BTICINO.COM

#### SFERA ROBUR

#### Examples to select parts of the system



FINISHES	INSTALLATION TYPE	FLUSH-MOUNTING BOXES		SUPPORT Frames		FRAMES/PLATES			DIGITAL Function modules	FRONT COVERS	
	FLUSH-MOUNTING INSTALLATION	Cat.Nos P.	Pack	Cat.Nos	Pack	Cat.Nos Pack			Cat.Nos Pack		
	A C D E F	350110 1 module	1	350315 1 module	1	350415 1 module	Canaloga	Speakers	351000 Basic speaker module (FORAUDIO SYSTEMS ONLY)  351100 Speaker module  1	351005 Basic speaker module T push-button  351105 Speaker module	
	Flush- mounting Frame + box Support Function modules Front covers Surround plate	<b>350120</b> 2 modules	1	350325 2 modules	1	350425 2 modules	Duck huttan	Push-buttons	352000 4 push-buttons/ single row 1  352100 8 push-buttons/ double row 1	352035 352045 3 push-buttons 4 push-buttons  352165 352185 6 push-buttons/double row 8 push-buttons/double row	
Vandal -resistant									E	F Video front covers	
(ROBUR)			1		1	1			351200 Audio/video	351205 351215 351225 Audio/video Audio/video Audio/video 2 push-buttons / double row	
			<b>350130</b> 3 modules		<b>350335</b> 3 modules		<b>350435</b> 3 modules	serious J	Cameras	Audio/video with wide angle camera	351305 Audio/video wide angle 1 push-button  351325 Audio/video wide angle 2 push-buttons / double row  354000
				SUPPORT	•				352400 Night/day with wide angle camera 1	Cable for the connection or several push-button modules 1   1 = 470 mm	
	INSTALLATION TYPE	SURFACE-MOUNTING BOXES		FRAMES		FRAMES/PLATES				Night/day with wide angle camera	
	SURFACE-MOUNTING INSTALLATION		Pack	Cat.Nos	Pack	Cat.Nos Pack		Т.	E 352200	Miscellaneous front covers	
	B C D E F	B (*)	1	C	1	D 1			Name plate 1	352205 Name plate	
	Surface-mounting Frame +	<b>35061</b> 3 <b>5064</b> 1 module 4 modules		<b>350315</b> 1 module		<b>350415</b> 1 module			<b>352500</b> Graphic display	352505 Graphic display	
			1	<b>350325</b> 2 modules	1	1 350425 2 modules		Miscellaneous	352700 Inductive loop and control 1 speech synthesis	352705 Inductive loop-speech synthesis	
	box with support Function in-built modules Front covers Surround plate	35062 35066 2 modules 6 modules	1		1			0	353200 Badge reader 1	353205 Badge reader	
		<b>35063 35069</b> 3 modules 9 modules	I	<b>350335</b> 3 modules	1	350435 3 modules		0	<b>353000</b> Keypad 1	1 353005 Keypad	

#### 2 WIRES SYSTEM

#### SFERA

#### Electronic modules















Pack Item Electronic modules





























348402

Pack	Item	Electronic modules
1	351000	Basic speaker module for the creation of 2 WIRE audio systems. Fitted with loudspeaker and microphone volume adjustment. It manages up to 100 pushbutton calls using additional double row pushbuttons. It can be used for opening an electrical door lock directly connected to the S+ and S- clamps (18 V 4 A impulsive - 250 mA holding current 30 Ohm max) and the connection to a local door lock release pushbutton on the PL clamps. To be completed with surround plate. The device must be physically configured.
1	351100	Speaker module for the creation of 2 WIRE audio & video systems. Fitted with loudspeaker and microphone volume adjustment. It can manage up to 100 pushbutton calls when using additional double row pushbutton modules. It can be used for opening an electrical door lock directly connected to the S+ and S- clamps (18 V 4 A impulsive - 250 mA holding current 30 Ohm max) and the connection to a local door lock release pushbutton on the PL clamps. Preset for additional power supply. Fitted with front LEDs for the notification of the operating status: door lock release, communication active, call put through, and system busy. Integrated optic sensor for the switching on of the night backlighting. To be completed with surround plate. The device can be configured either physically or using the PC and the TiSferaDesign software.
1	351200	Audio video module for the installation of 2 WIRE colour video systems. With Colour camera with 1/3" sensor and white LEDs for the lighting of the shooting field. Mist prevention heating resistance. Loudspeaker and Microphone volume adjustments. It can manage up to 98 pushbutton calls using the additional double row pushbutton modules. Horizontal and vertical camera position adjustment, 1/10° in both directions. It offers the prescribility of

+/- 10° in both directions. It offers the possibility of

opening an electrical door lock directly connected to clamps S+ and S- (18 V 4 A impulsive - 250 mA holding current 30 Ohm max) and of connecting a local door lock release pushbutton on clamps PL. Preset for additional power supply. Fitted with front LEDs for the notification of the operating status: door lock release, communication active, call put

through, and system busy. Integrated optic sensor

for the switching on of the night backlighting. To be completed with surround plate. The device must be configured physically or using a PC and the TiSferaDesign software.

		of 2 WIRE colour video systems. With Colour camera with 1/3" sensor and white LEDs for the lighting of the shooting field. Mist prevention heating resistance. Loudspeaker and Microphone volume adjustments. It can manage up to 98 pushbutton calls using the additional double row pushbutton modules. It offers the possibility of opening an electrical door lock directly connected to clamps S+ and S- (18 V 4 A impulsive - 250 mA holding current 30 Ohm max) and of connecting a local door lock release pushbutton on clamps PL. Preset for additional power supply. Fitted with front LEDs for the notification of the operating status: door lock release, communication active, call put through, and system busy. Integrated optic sensor for the switching on of the night backlighting.  To be completed with surround plate. The device must be configured physically or using a PC and the TiSferaDesign software
1	352000	Additional 4-pushbutton modules arranged on single column.  To be used with speaker modules 351000 - 351100 and audio/video modules 351200 - 351300.Connection using the appropriate multicable supplied. Backlighting of nameplates controlled by the speaker module or the audio/video module connected.  To be completed with surround plate
1	352100	Additional 8-pushbutton modules arranged on double column.  To be used with speaker modules 351000  - 351100 and audio/video modules 351200  - 351300. Connection using the appropriate multicable supplied. Backlighting of nameplates controlled by the speaker module or the audio/video module connected.  To be completed with surround plate
1	352200	Nameplate module normally used for displaying the house number or other notifications (e.g. Legend for calls using digital pushbutton panels, opening/closing times, etc.). Connection using the appropriate multicable supplied. Night backlighting controlled by the speaker module or the audio/video module connected. To be completed with surround plate

1 351300 Wide angle audio/video module for the installation

Pack	Item	Electronic modules	Pack
1	352400	Night & Day and wide angle camera module for the installation of colour video systems. Fitted with 1/3" sensor with N&D function and automatic removal of the IR filter. IR LED for the lighting of the field of view. Mist prevention heating resistance. Automatic brightness adjustment. Connection to the speaker module (351100) using the multicable supplied. To be completed with surround plate	1
1	352500	Graphic display module to be used with speaker module 351100 or with audio/video modules 351200 – 351300 (connection using the multicable supplied). It can operate in two modes: call from address book, or digital call. The call from the address book gives the possibility of sending the call by scrolling on the display the names associated to the residents. It is possible to store up to 4000 residents names. Using the keypad module item 353000 it is also possible to directly call the apartment by entering the number corresponding to the resident. The digital call is also performed using the keypad module item 353000 by entering the numerical code. It is recommended that one or more nameplate modules, item 352200, are installed at the side of the pushbutton panel to display the correspondence between the numerical codes and the names of the users. It is possible to program the names in the address book in two different ways: manual inclusion using the pushbuttons of the display module or inclusion using a PC with the TiSferaDesign software installed, by downloading the file to the display module (RECOMMENDED). System power supply cuts do NOT cause the loss of memory data. To be completed with surround plate	1
1	352700	module to be used with the 351100 speaker module or with audio/video modules 351200 - 351300. Enable use by people wearing hearing aids (fitted with T selector) or blind people thanks to the connection status voice message synthesis (call active, call ended, no answer, busy, door	1
		open). It is connected to the speaker module using the appropriate multicable supplied. To be	
		completed with surround plate. The device can be	
		configured either physically or using the PC and the TiSferaDesign software	10 10

Item	Electronic modules
353000	Keypad module for door lock release, or for the digital call of the apartment (to be used with the display module). It is fitted with relay with contacts (C – NC – NO) and clamps (CP-P1 – P2) for the connection of a local door lock release pushbutton. The numerical code for the opening of the door lock can be programmed using the keypad itself, or using a PC after downloading the module programming file. It also has a programming reset pushbutton and LEDS for the visual notification of the access status. Night backlighting with LEDs. To be completed with surround plate. It is connected to the other modules using the appropriate multicable supplied. The device may also be used as a stand alone unit with independent power supply and operation per la sola apertura serratura. Configuration performed using physical configurators, or a PC with the TiSferaDesign software installed
353200	RFID badge reader module for the release of the door lock by swiping the badge. It manages up to 20000 badges. It's fitted with relay contacts (C – NO - NC) and clamps (CP - P1 - P2) for the connection of a local door release pushbutton. The badge for the release of the door lock can be programmed from the module itself, or using a PC after downloading the module programming file. It also has a programming reset pushbutton and LEDS for the visual notification of the access status. Night backlighting a LEDs. To be completed with surround plate. It is connected to the other modules using the appropriate multicable supplied. The device may also be used as a stand alone unit with independent power supply and operation. Configuration performed using physical configurators, or a PC with the TiSferaDesign software installed
346993	Expander pushbutton module that gives the possibility of connecting call pushbuttons to the SFERA speaker modules (items 351000; 351100; 351200; 351300). Each module can manage up to 8 call pushbuttons. It is possible to connect several expander pushbutton modules (max 96 call pushbuttons for each Entrance Panel)
	Transponder keys and programmer

10 348200 Black transponder key 348201 Red transponder key 10 10 348202 Green transponder key 10 348203 Blue transponder key 10 348204 Orange transponder key 10 348205 Grey transponder key 10 348206 Yellow transponder key 348402 Table-top transponder key programmer

| DOOR ENTRY SYSTEMS | CATALOGUE | 41 40

## LINEA 3000 entrance panel ONE entrance panel

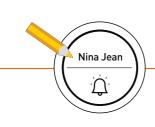
### for every NEED

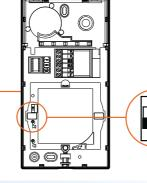
**LINEA 3000** can be configured both for 1 and 2 family house

ONE FAMILY HOUSE



- Write the name on the one family nameplate label (supplied with the product).
- Set the internal micro-switch on position 1.



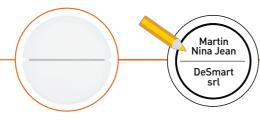


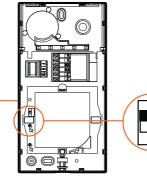


#### TWO FAMILY HOUSE



- Replace the nameplate label with the two family one (supplied with the product).
- Write the names on the two family nameplate label
- Set the internal micro-switch on position 2.





#### LINEA 3000 inside of the new professional kits



For **ONE FAMILY** house installation, buy complete kit with all you need within.

For **TWO FAMILY** house installation, buy the kit + an additional 2 wires internal unit. (refer to 2 wires system internal units range)



LINEA 3000 is sold for wall mounting installation but with the dedicated ACCESSORIES (to be purchased separately), you can use the entrance panel for **FLUSH MOUNTING INSTALLATION**.



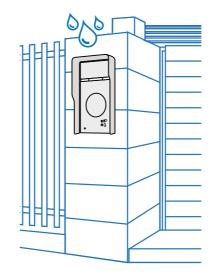




Also available in black version.

Ideal for renovations. Reuse the existing flush mounted box. Same 2 Modules Tersystem and SFERA flush mounting box.

LINEA 3000 can be wall mounted with the dedicated (343051) RAINSHIELD ACCESSORY (to be purchased separately).







Also available in black version.

| DOOR ENTRY SYSTEMS | CATALOGUE | 43

₩WW.BTICINO.COM

• hheine

**Branded** 

Floating effect

quality



### LINEA 3000 entrance panel

### The entrance panels range dedicated to SINGLE HOME STANDARD

HIGH LEVEL APPLICATIONS



Same look and ergonomics for all available versions:









Refined detailing





Hidden technology





**High Relevance** on interaction



Robustness



343093 343091



343081



343071

#### Advanced **FUNCTIONS**

#### Wide angle camera

Horizontal and vertical wide viewing field. Easy to use for children and differently-abled People.



#### Door lock release

Door lock release with coloured badges or clear discs. Additional safe and comfort for all the residents









#### **ENTRANCE PANEL**

#### **LINEA 3000**























343093

Pack Item LINEA 3000 Video entrance panel with door lock release proximity reader

343081

Wall mounted 2-Wires video pushbutton panel with Zamak front cover, wide angle colour camera and proximity reader. Fitted with white LED for the lighting of the shooting field in low light conditions. Can be set up for one or two family installation. It provides the possibility of opening an electrical door lock connected directly to clamps S+ and S- (18 V 4 A impulsive, 250 mA holding current, 30 ohm max). Can manage a maximum of 20 badges (125 KHz) for electrical door opening (master system badge included). White LED backlight name plate. Protection degree IP54 – protection against mechanical impact IK10. Supplied 1 set of door opening badges made up of: 6 coloured badges and 2 clear discs.

343093 Same as 343091 but in black finish

#### LINEA 3000 Video entrance panel

1 343081 Wall mounted 2-Wires video pushbutton panel with Zamak front cover and wide angle colour camera.

Fitted with white LED for the lighting of the shooting field in low light conditions. Can be set up for one or two family installation. It provides the possibility of opening an electrical door lock connected directly to clamps S+ and S- (18 V 4 A impulsive, 250 mA holding current, 30 ohm max). White LED backlight name plate. Protection degree IP54 – protection against mechanical impact IK10.

#### LINEA 3000 Audio entrance panel

343071 Wall mounted 2-Wires pushbutton panel with Zamak front cover. Can be set up for one or two family installation. It provides the possibility of opening an electrical door lock connected directly to clamps S+ and S- (18 V 4 A impulsive, 250 mA holding current, 30 ohm max). White LED backlight name plate. Protection degree IP54 – protection against mechanical impact IK10.

Pack	Item	LINEA 3000 Spare part front covers
1	343082	Spare part front cover for video entrance panels 343081 and 343091.
1	343072	Spare part front cover for audio entrance panel 343071.
		Door lock release badge and clear disc
1	348260	Set made up of 6 coloured badges which can be programmed to open the door
1	348261	Set made up of 2 programmable clear discs which can be programmed to open the door











Pack	Item	LINEA 3000 Rainshield accessory
1	343051	Rainshield accessory for Linea 3000 (343071 – 343081 – 343091) entrance panels.
1	343053	Rainshield accessory for Linea 3000 (343093) entrance panel.

Pack	Item	LINEA 3000 Flush mounting accessory + plastic box
1	343061	Flush mounting frame accessory for Linea 3000 (343071 – 343081 – 343091) entrance panels.
1	343063	Flush mounting frame accessory for Linea 3000 (343093) entrance panel.
1	350020	Plastic box suitable for the flush mounting installation of Linea 3000 entrance panels (343071 - 343081 - 343091 - 343093) together with the specific frame accessory 343061 - 343063.







#### LINEA 100













Pack	Item	Pushbuttons audio entrance panel
1	343101	2 WIRE audio pushbutton panel with 4 call pushbuttons for wall mounted installation. It's fitted with rainshield and internal contact (C - NO - NC) for the connection of an electrical door lock or external actuator (for the power supply to the electrical door lock allow for the installation of auxiliary transformer item 336482). Connections (PL) for a local door lock release pushbutton
1	343102	2 WIRE audio pushbutton panel with 8 call pushbuttons for wall mounted installation. It's fitted with rainshield and internal contact (C - NO - NC) for the connection of an electrical door lock or external actuator (for the power supply to the electrical door lock allow for the installation of auxiliary transformer item 336482). Connections (PL) for a local door lock release pushbutton

Pack	Item	Digital call audio entrance panel
1	343100	2 WIRE AUDIO digital call pushbutton panel for wall mounted installation. The device consists of a pushbutton panel with 16 keys and a digital display showing the operating status. Using previously saved numerical (SCS addresses) or alphanumerical (logical addresses) codes, it is possible to call the internal units, and for the residents to release the door lock using a dedicated numerical code. The pushbutton panel manages up to 4000 internal unit addresses (from 0 to 3999), as well as the direct call to the 2 WIRE switchboard. It's fitted with rainshield and internal contact (C - NO - NC) for the connection of an electrical door lock or external actuator (for the power supply to the electrical door lock allow for the installation of auxiliary transformer item 336482). Connections (PL) for a local door lock release pushbutton



#### **ENTRANCE PANEL**

#### LINEA 300







**b**ticino











308022

Pack	Item	Aluminium finish pushbutton panel
1	308001	Monobloc vandal-resistant 2 WIRE video pushbutton panel for 2 and 4 calls with aluminium finish. The item code includes: flush mounted box, frame, colour video and audio electronic module, prewired pushbutton module/s. Presetting for the mounting of transponder reader or key switch. Backlit call keys. Visual and sound notifications of the communication status for: call active, system busy, door lock status
1	308002	As item 30800 but for up to 8 calls
1	308003	As item 308001 but for up to 12 calls
1	308004	As item 308001 but for up to 20 calls
1	308005	As item 308001 but for up to 32 calls
		Wall mounted boxes
4	200024	Wall as a cost of last for a cost last tag a social
1	308021	Wall mounted box for pushbutton panels, items 308001-308011
1	308022	Wall mounted box for pushbutton panels, items 308002-308012

Pack	Item	Stainless steel finish pushbutton panel
1	308011	Monobloc vandal-resistant 2 WIRE video pushbutton panel for 2 and 4 calls with stainless steel finish. The item code includes: flush mounted box, frame, colour video and audio electronic module, prewired pushbutton module/s. Presetting for the mounting of transponder reader or key switch. Backlit call keys. Visual and sound notifications of the communication status for: call active, system busy, door lock status
1	308012	As item 308011 but for up to 8 calls
1	308013	As item 308011 but for up to 12 calls
1	308014	As item 308011 but for up to 20 calls
1	308015	As item 308011 but for up to 32 calls



308040





Pack	Item	Digital call entrance panel
1	308040	Monobloc vandal-resistant 2 WIRE digital call video pushbutton panel (in stainless steel), flush mounted or wall mounted installation (with specific box item 308026 sold separately). The item includes: flush mounted vandal-resistant steel box, audio and video module with wide angle colour camera, integrated graphic display, and alphanumeric keypad for direct apartment call, fast address book search, and door lock release using a code. Presetting for the installation of a T25 Vigik reader, or a key switch. Backlit display and BLUE keys. It is possible to store up to 4000 residents names. Visual, sound, or control speech synthesis communication

l, sound, or control speech synthesis communication status notification, for example: call active, system busy, door lock status. Direct control of an electric door lock 18V-4A impulsive, 250 mA holding current (30 ohm max). System power supply cuts do NOT cause the loss of memory data. Selectable display menu languages are: Italian, English and French.

The device can be configured physically or using a PC with the specific software, which can be downloaded free of charge from www.homesystems-legrandgroup.com

www.homesystems-legrandgroup.com


308026 Wall mounted box for digital call entrance panel 308040

| DOOR ENTRY SYSTEMS | CATALOGUE | 51 50















# INTERNAL UNITS RANGE CLASSE 300E0S CLASSE 100 SPRINT L2

#### INTERNAL UNITS Overview and features





	Classe 300EOS	Classe 100X16E	Classe 100V16E	Classe 100V16B	Classe 100A16E	Classe 100A16M	Sprint L2
			To the de		1 1 2 2 3 4 5 5 7		7
Audio					•	•	•
Colour video	•	•	•	•			
Handsfree	•	•	•	•	•		
Call redirection on smartphone	•	•					
Netatmo Smart cameras interoperability	•	•					
Wifi connection	•	•					
Finishes / Colours	Light finish Dark finish	White	White	White	White	White	White
Display	LCD Touch Screen 5"	LCD 5"	LCD 5"	LCD 5"			
Answering machine	•						
Floor call	•	•	•	•	•	•	•
Door lock release	•	•	•	•	•	•	•
Staircase light control	•	•	•	•	•	•	• [3]
Scrolling EP activation	•	•	•	•	•	•	• (3)
Intercom (1)	•	•	•	•	•	•	
Inductive loop (2)	•	•	•				
Professional studio function	•	•	•		•	•	
Note / message function	•						
Wall-mounted installation	•	•	•	•	•	•	•
Tabletop installation		•	•	•	•	•	
Alexa voice control	•						


The intercom function allows for up to 3-minute communication between and among video door entry systems in the same apartment / in different apartments.
 Use by people wearing hearing aids fitted with (T) selector.
 Activated with specific configuration inserted in P.

#### **b**ticino

#### INTERNAL UNITS

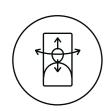
Classe300E0S

#### Vertical display and curved shape: a disruptive and modern design, but also understated.



5" Touch Screen Vertical display for a better view of the caller





Face detection Automatic centring of the subject on the display











Curved shape The shape of a welcome: a "welcoming effect" for residents and guests.

#### Wide angle camera

₩WW.BTICINO.COM

Horizontal and vertical wide viewing field. Easy to use for children and differently-abled People.



#### Advanced interface.



Intuitive use For simple smartphone-like gestures (swipe function)



Quick tips To guide you and suggest in a dynamic way



### Easy installation based on 2 wire system

Forget complex installations and configurations of Ethernet networks, and continue to enjoy the simplicity of 2 wires solutions.

Everything stays the same thanks to the Wi-Fi technology integrated in the video internal unit.





#### Simple and intuitive configuration

The configuration requires no IT skills.

You must only configure the classic 2 WIRES system parameters (entrance panel and internal unit SCS addresses, etc.). Your customer manages all the configurations of the Wi-Fi network and the App independently and intuitively. If necessary one can follow the information on the video door entry display and inside the Home + Security App menu.





Installation, connection of the two BUS wires, configuration of the main system parameters: job done!

# The first video internal unit with built-in Alexa

alexa built-in

#### Enjoy the full Alexa experience

interacting with all its functions, such as:
Custom routines - Play Music - Smart Home
To set the clock alarms - Memos and
video door entry functions.

58

| DOOR ENTRY SYSTEMS | CATALOGUE | 59

Security enhancement with integration of Netatmo devices

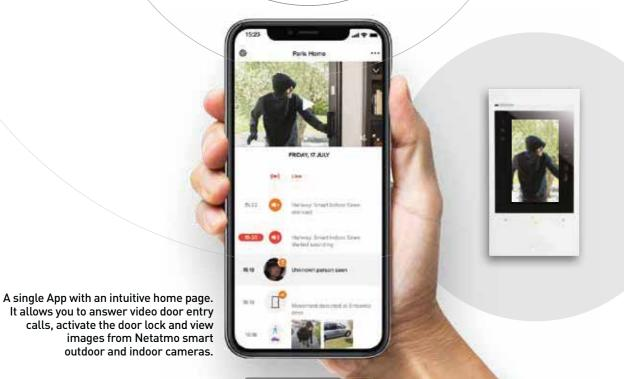
### Video door entry system and security. Together.



Main entrance Incoming entrance call.



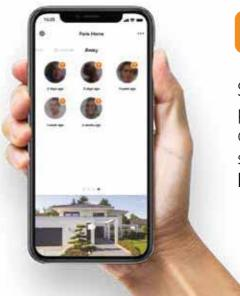
Secondary entrance and interiors Smart Outdoor Camera with Siren and movement detection. Smart Indoor Camera with face recognition.





Professional opportunity: offer your services as an installer of simple smart security systems.

Business opportunities: access to a catalogue of smart and easy-to-install security devices.



Home + Security The best App for a safe home.

Solutions for a smart and complete protection of your home: security cameras, alarms, opening sensors, smoke detector...

Leave your home without worries.



#### Netatmo solutions natively integrated in the Home + Security App



**Smart Outdoor** Camera



**Smart Outdoor** Camera with Siren



Smart Indoor Camera



**Smart Door** and Window Sensors



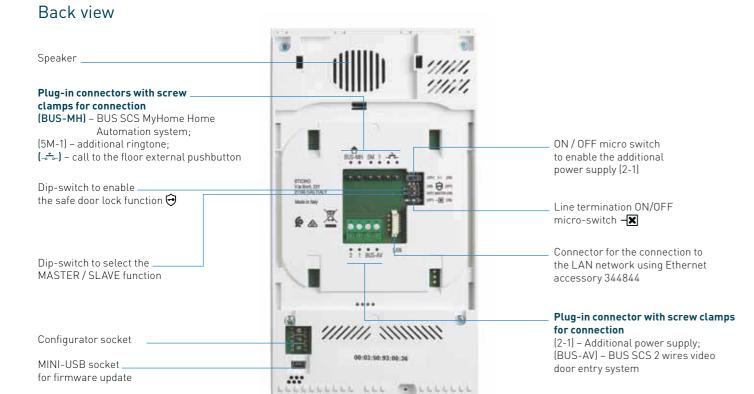
Siren

#### **INTERNAL UNITS**

#### Classe300EOS

#### Front view





#### FEATURES AND FUNCTIONS



344842

	MAIN FEATURES			
V	5" vertical touch screen colour LCD display			
<b>√</b>	Handsfree communication			
<b>√</b>	White finish			
V	Wall mounted installation using the supplied bracket			

AVAILABLE FUNCTIONS FROM VIDEO INTERNAL UNIT			
V	Activation of the electrical door lock		
V	√ Staircase light activation		
	√ Entrance panel/scrolling activation		
V	Intercom		
V	Floor call		
V	Professional Studio (Office)		
V	Video door entry answering machine		
V	Master / Slave		
V	Safe door lock		
	Wi-Fi connectivity		
V	Built-in Alexa voice assistant		
V	Notification management		
V	Quick link - Favourite / most used functions		
V	√ Favourite control		
V	6 available ringtones		



	AVAILABLE FUNCTIONS FROM HOME + SECURITY APP
	Answer a video door entry system call
V	Activation of the electrical door lock
V	Entrance panel/scrolling activation
V	Staircase light activation
V	Activation and monitoring of the smart Netatmo cameras
V	Management of the Netatmo Security devices (smoke sensor, burglar-alarm siren, opening sensor)
V	Video door entry answering machine
V	Intercom call from smartphone to video internal unit
V	History of the events

DOOR ENTRY SYSTEMS | CATALOGUE | 63



#### 2 WIRES SYSTEM

#### **INTERNAL UNITS**

#### Classe300EOS



Pack







346020

344844

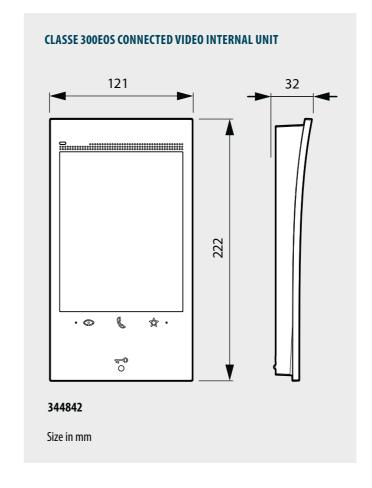
Item	CLASSE 300EOS CONNECTED VIDEO INTERNAL UNIT
344842	2 wires/Wi-Fi handsfree connected video internal unit with built-in Amazon Alexa voice assistant, 5" vertical touch screen LCD display and video door entry answering machine. It has a physical key for door lock release and capacitive keys for the control of the main video door entry functions: handsfree communication, entrance panel activation /camera scrolling and Favourite key (can be configured to activate the quick actions most frequently used – e.g. additional door locks, staircase light control, intercom). There are notification LEDs for: Wi-Fi network connection status, info / notifications and call exclusion. It is possible to easily interact with the built-in Alexa voice assistant, either using the dedicated capacitive keys or with your voice, and activate several functions, such as the video door entry functions, Smart Home, scenarios, reminders etc. Using the touch display, it is possible to access the notification list, as well as your favourite door entry, security and Smart Home controls (if any). Possibility of voice communication with the switchboard - if present in the system - after a specific call. The device must be configured by physically connecting the configurators, or using the menu, which will give better possibilities of customisation of associated functions and texts. Thanks to the Wi-Fi connection, you can associate the video internal unit to the Home + Security App (available for Android and iOS). The App allows to use the main video internal unit functions (receiving calls, door lock release, display of the event timeline and activation of the entrance panel/camera cycling). Through the Home + Security App, it is also possible to manage the products of the Netatmo security range (outdoor and indoor cameras, door and window sensors, indoor siren and smoke detector).  This allows you to quickly and easily create a Smart security system. The device also allows to create and manage Smart Home functions, using the wired SCS BUS solution, without the need for adding dedicated gateways.

Pack	Item	ETHERNET ACCESSORY
1	344844	Accessory cable for the wired connection of the Classe 300EOS video internal unit using an RJ48 Ethernet cable. To be purchased separately.
		2 DIN ADDITIONAL POWER SUPPLY
1	346020	Additional 2 DIN power supply to be used to supply the connected CLASSE 300EOS video internal unit (344842) locally, when required.



#### **DIMENSIONAL DATA**







#### Classe 300E0S

#### Legal notes

To use the video door entry call repeat service on a smartphone, the customer must acquire the technical equipment which allows access to the Internet, on the basis of an agreement made by the customer himself with an ISP (Internet Service Provider). BTicino plays no part in this. The customer must install the Home + Security App on his smartphone so that he can use some services which BTicino supplies as extras to the normal basic functions of the Classe 300EOS video internal unit. The services offered by means of the App require being able to interact with Classe 300EOS remotely and through the Internet.

In these cases, the integration and good working between the video internal unit and App may depend on:

- a) quality of the Wi-Fi signal;
- b) type of access contract to the home internet;
- c) type of data contract on the smartphone

When one of these 3 elements does not conform with the specifications required for product operation, BTicino accepts no responsibility for any faults. The product supports a VoIP streaming system. You must therefore check with your smartphone contract – data network – that it does not block it. We should also like to inform you that the service provided by BTicino - remote use via App - involves the use of data. The cost linked to data usage depends on the type of contract which the customer has with his ISP (Internet Service Provider) and is solely the customer's responsibility.

#### 2 WIRES SYSTEM **INTERNAL UNITS** CLASSE 100





#### Classe 100X16E

Eliot is the BTicino program dedicated to connected objects (Internet of things) which identifies all those products or systems which, because they can connect to the Cloud, give added value in terms of functionality, information, interactions with the environment and use.



with NETATMO Smart Indoor

### Now the standard is connected

BTicino renews the range of **Classe 100** indoor units by introducing Wi-Fi connectivity in the standard video door entry system offer. The result is a range of video and audio indoor units with a modern and elegant design, capable of meeting all installation needs.



Built-in connectivity for constant connection with the home.



Up to 22 apartments without dedicated power supply.



Immediate association with the Home + Security app.



Ideal for the refurbishment of old door entry systems.



No extra work for the installer; easier to use for the end user.



ticino





#### Thin and minimal.

Modern design combined with small thickness, lightness and solidity: this is the characteristic design of the Classe 100.

Integration between physical and digital controls for better user experience.

New tilting control to answer and end the call, together with a range of touch controls for other functions.









# Always aware with the Home + Security App



#### The best App for a safe home

Alerts and notifications for incoming calls, motion and people detection, event information and door lock management with a simple and intuitive interface.





Answer the calls. activate the electrical door locks, activate the cameras and display the timeline of the events

> Manage up to 20 homes with your single account





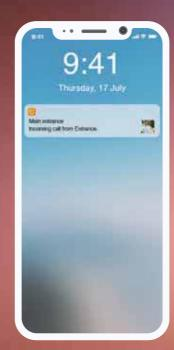
Incoming call

See who's calling Answer the call and open the gate for the courier


Check the events

Quick actions

- Activate the electrical door locks Activate the timed staircase lights Call home / Intercom
- Activate the cameras



⊕ BTICINO.COM







SAFETY

Security enhancement with integration of Netatmo devices

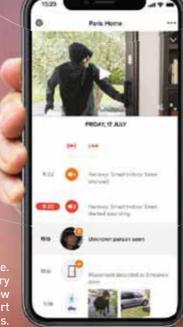
# Video door entry system and security. Together.



Incoming entrance call.



Secondary entrance and interiors Smart Outdoor Camera with Siren and movement detection. Smart Indoor Camera with face recognition.



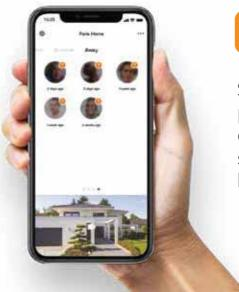






Professional opportunity: offer your services as an installer of simple smart security systems.

Business opportunities: access to a catalogue of smart and easy-to-install security devices.



Home + Security The best App for a safe home.

Solutions for a smart and complete protection of your home: security cameras, alarms, opening sensors, smoke detector...

Leave your home without worries.



#### Examples of Netatmo solutions natively integrated in the Home + Security app



**Smart Outdoor** Camera



**Smart Outdoor** Camera with Siren



Smart Indoor Camera



**Smart Door** and Window Sensors



**Smart Video** Doorbell



Smart Indoor Siren



**Smart Smoke** 



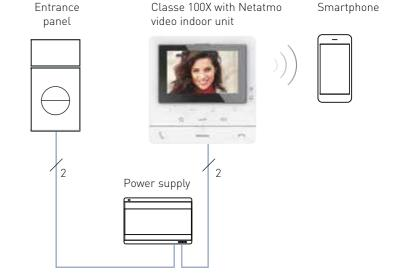
**Smart Carbon** Monoxide Alarm





## Classe 100X with Netatmo is the best solution available for renewing indoor unit

For the villa or for one&two-family context





Built-in connectivity for constant connection with the home.

No extra work for the installer; easier to use for the end user.

#### For apartment block or multi-family context

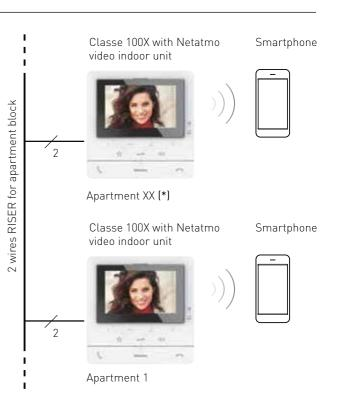


Built-in connectivity for constant connection with the home.

Up to 22 apartments without dedicated power supply.



No extra work for the installer; easier to use for the end user.



(\*) NOTE: for the sizing of multi-family systems refer to the General Installation Standards of the 2 Wires System Technical Guide.




## Replacing the old BTicino video indoor unit with the connected Classe 100 is simple and advantageous:

Remove the old 2 wires BTicino video indoor unit.

The new connected CLASSE 100 is installed without the need for additional devices and/or wiring. [Also in apartment complexes with up to 22 apartments).



#### **COMPATIBLE DEVICES:**

















SCS BUS clamps: maximum simplicity.

## Aesthetic and functional upgrade

3 After installation, the new CONNECTED CLASSE 100 is associated to the Homo CLASSE 100 is associated to the Home + Security App, immediately making the video door entry system functions of your system available wherever you are through your smartphone.



No extra work for the installer; easier to use for the end user.



## The Classe 100 range

From connected video version to audio version: The range available is very wide, for everyone and for all needs.

Classe 100 X16E with Netatmo

The connected solution for all



The perfect villa solution that ensures maximum functional flexibility



The hands-free solution for multi dwelling buildings



The handset solution for multi dwelling buildings



The handsfree audio solution



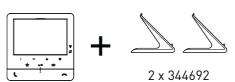




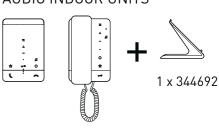


Wall mounted installation (with the bracket supplied) and tabletop installation with support 344692 (to be purchased separately):

VIDEO HANDS-FREE INDOOR UNITS



**AUDIO INDOOR UNITS** 



80 CATALOGUE CLASSE 100 81

BTICINO.COM





Features and functions









344292

;	344682	

344672

344652 344282

	ΞА.	TΙ		
- 1	- 4		ıĸ	_

LCD colour display	5 inches	5 inches	5 inches		
Handsfree	•	•	•	•	
Finish	white	white	white	white	white
Available in KIT	364614	364612	364613	364232	364231
Installation	wall / table				

#### AVAILABLE FUNCTIONS FROM AUDIO / VIDEO INDOOR UNIT

			•		
Door lock activation	•	•	•	•	•
Staircase light activation	•	•	•	•	•
EP / Scrolling activation	•	•	•	•	•
Intercom (1)	•	•	•	•	•
Inductive loop (2)	•	•			
Floor call	•	•	•	•	•
No. of configurable keys	4	4	1	4	4
No. of available ringtones	20	16	16	16	16
Professional Studio (Office)	•	•		•	•
Wi-Fi connectivity	•				

#### AVAILABLE FUNCTIONS FROM HOME + SECURITY APP

V	Answer a video door entry system call
$\sqrt{}$	Activation of the electrical door lock
V	Entrance panel/scrolling activation
V	Staircase light activation
V	Activation and monitoring of the smart Netatmo cameras
V	Management of the Netatmo Security devices (smoke sensor, burglar-alarm siren, opening sensor)
V	Intercom call from smartphone to video internal unit
V	History of the events

#### Front view

## 2 WIRES SYSTEM

#### Touch sensitive controls

#### π-0

Door lock activation



Entrance panel/camera scrolling activation



Staircase light activation

. .. ::

Customisable controls for the activation of accessory functions (e.g. intercom, activation of additional door lock, various activations)



#### **LED** notifications



Wi-Fi Connection



Ringtone exclusion

#### Physical control

Disable the handsfree communication

#### Rear view

Physical control

Enable the handsfree

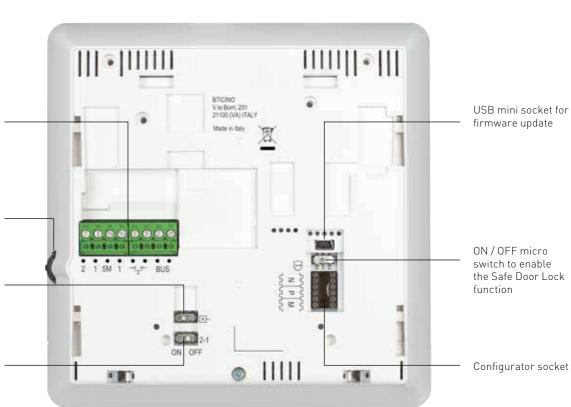
communication

Plug-in connectors with screw clamps for connections

Adjustment and programming menu access and navigation joystick

Line termination ON/ OFF micro-switch

ON / OFF micro switch to enable the additional power supply



<sup>1)</sup> Audio call, max. 3 minutes, between indoor units of the same apartment/different apartments

<sup>2)</sup> Use by people wearing hearing aids fitted with T selector 82

#### CLASSE 100

#### Catalogue





bticino



















App Home + Security

Item

344682

#### CLASSE 100X16E CONNECTED VIDEO INDOOR UNIT

344682

Classe 100X16E with Netatmo 2 wires / Wifi handsfree connected video internal unit with inductive loop and 5" colour LCD display. It has 2 physical keys for the control of the main video door entry functions — answer and end a call — it has 3 touch keys for the control of the main functions — door lock release, staircase light control and entrance panel activation/scrolling – there are further 4 configurable touch keys that perform different functions – e.g. staircase light control, intercom, additional door lock activation, generic activations. The device has a side lever to adjust: colour, brightness and display contrast, audio volume, call tone volume and Wifi configuration. There are call exclusion notification LEDs and Wifi. Also, thanks to the Wifi connection, you can associate the video internal unit to the Home + Security App (available for Android and iOS). You can manage the main video internal unit functions (receiving calls, opening the door lock, activating the entrance panel/scrolling, FWR updating and additional activations) from the App. Through the Home + Security App it is also possible to manage the products of the Netatmo security offer (Outdoor and Indoor cameras, door and window sensors, internal siren and smoke detector). This allows you to quickly and easily create a Smart security system. The installation can be made to the wall using the bracket

#### **CLASSE 100V16E VIDEO INDOOR UNIT**

344672

2 WIRES handsfree video indoor unit, with inductive loop and 5" colour LCD display It has 2 physical keys for the control of the main video door entry functions – answer and end a call — it has 3 touch keys for the control of the main functions door lock release, staircase light control and entrance panel activation/scrolling - there are further 4 configurable touch keys that perform different functions — e.g. intercom, additional door lock activation, generic activations. The video indoor unit has a side lever to adjust: colour, brightness and display contrast, audio and call tone volume. There is a call exclusion notification LED. The installation can be made to the wall using the bracket (supplied) or using table support accessories (2 x 344692) — to be purchased separately. The device also has Professional Studio (Office) function and must be configured.

supplied or using table support accessories (2 x 344692) — to

be purchased separately. The device, also equipped with the

professional studio (office) function, must be configured.

#### **CLASSE 100V16B VIDEO INDOOR UNIT** Item

344652

2 WIRES handsfree video indoor unit with 5" colour LCD display. The device has 2 physical keys for the control of the main video door entry functions — answer and end a call – and 3 touch keys that allow the door lock release, the entrance panel activation/scrolling and the customisation of a most frequently used quick action - e.g. staircase light control, intercom, additional door lock activation, generic activations. The device has a side lever to adjust: colour, brightness and display contrast, audio and call tone volume. There is a call exclusion notification LED. The installation can be made to the wall using the bracket (supplied) or using table support accessories (2 x 344692) — to be purchased separately. The device must be configured.

#### **CLASSE 100V16M VIDEO INDOOR UNIT**

344625

2 WIRES video indoor unit with handset and 4.3" colour LCD display, suitable for wall mounting installation (bracket support included). The device has three touch keys that allows: door lock release, entrance panel camera activation/ scrolling and customization of an auxiliary function — e.g. additional door lock activation, additional camera activation. Side easily accessible and independent regulations for: call volume / ringtone exclusion (with notification LED), display colour and brightness. The handset has magnets for easy holding.

CLASSE 100A16E HANDSFREE audio	
indoor unit	

Pack Item

344282 2 WIRES handsfree audio indoor unit for wall mounted or table installation. It has 2 physical keys for the control of the main functions – answer and end a call – and has 3 touch keys for the control of the main functions - door lock release, staircase light control and entrance panel activation/scrolling - there are further 4 configurable touch keys that perform different functions - e.g. intercom, additional door lock activation, generic activations. The device has a side lever to adjust the audio volume and call tone and a call exclusion notification LED. The installation can be made to the wall using the bracket (supplied) or using table support accessory (1 x 344692) - to be purchased separately. The device also has Professional Studio (Office) function and must be configured.

handset

344292 2 WIRES audio indoor unit with handset for wall mounted or table installation. It has 3 touch keys for the control of the main functions – door lock release, staircase light control and entrance panel activation/scrolling – there are further 4 configurable touch keys that perform different functions – e.g. intercom, additional door lock activation, generic activations. Ringtone volume adjustment (with call exclusion) using the appropriate selector. The installation can be made to the wall using the bracket (supplied) or using table support accessory (1 x 344692) – to be purchased separately. The device also has Professional Studio (Office) function and must be configured

CLASSE 100A16M audio indoor unit with


Pack	Item	Accessories - table support - cable - sockets
1	344692	Table support accessory for CLASSE 100 audio and video indoor units.
		2 DIN additional power supply
1	346020	Additional 2 DIN power supply to be used for the local power supply to connected CLASSE 100x16E (344682) video indoor units in multi-family systems in complexes with more than 22 apartments.

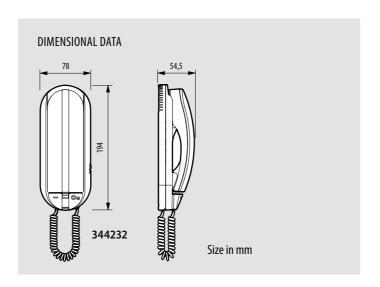
| DOOR ENTRY SYSTEMS | CATALOGUE | 85 84

## INTERNAL UNITS CLASSE 100



Pack	Item	SPRINT L2 audio handsets
1	344242	2 WIRE audio handset (without the possibility of fitting with accessories) for audio systems and mixed audio /video systems. Wall mounted installation without the need of accessories. With door lock release key and auxiliary functions key (that can be configured). Ringtone volume adjustable on 3 levels. White
1	344232	As item 344242 but with call to the floor function



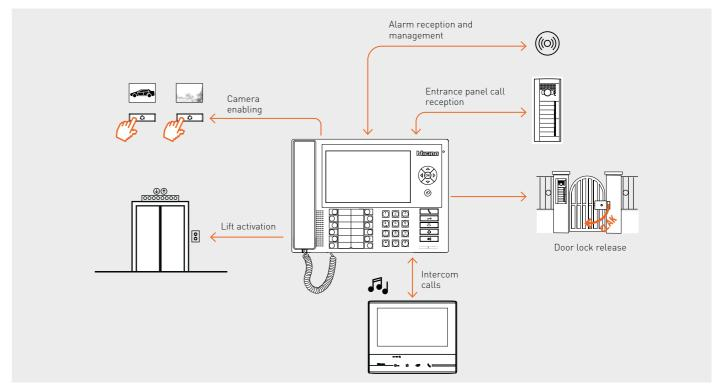


#### Porter switchboards





Pack	Item	Switchboard and accessories
1	346310	Switchboard for 2 WIRE audio and video systems. Allows access to various services (video door entry functions, door lock/ staircase light management and apartment alarm monitoring) directly from the keypad or via the intuitive icon menu. The switchboard is supplied with an integrated table supporting frame and also features a 7" colour LCD display, receiver and speaker phone, dedicated keys for the main functions and keys which can be configured. The programming can be carried out directly from the device or via PC with TiSwitchBoardDevice software (supplied). The device can manage the phonics of the riser EP (i.e. wired downstream of interface 346851); it cannot however manage the apartment EP (i.e. wired downstream of interface 346850). The use of an additional power supply is recommended. It is possible to connect up to a max. of 16 switchboards (configured from 0 to 15). WARNING: the switchboard cannot be used in systems with 2 WIRE-IP interface 346890. The new HIERARCHICAL mode is available only with the entrance panels of the following series: Sfera New, Linea 100, Minisfera, Linea 300.

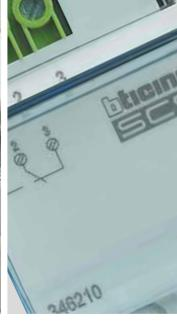


#### **2 WIRES SYSTEM**











## SYSTEM ACCESSORIES

#### Accessories



**b**ticino

















346030 @ SELV

 _					
Po	wer	su	gg	lies	

Pack	Item	Power supplies
1	346050	Power supply for 2 WIRES system in 6 DIN modular enclosure. Power supply 110 – 240 Vac @ 50 – 60 Hz. The output provides two power supplies in very low safety voltage (one on the 3 TK BUS, IU BUS and SCS clamps, one on the 1 - 2 clamp) to be used alternately and NOT at the same time. To be used in audio, video or mixed audio video systems. The video adapter is integrated in the device (item 346830 must not be used). It is therefore possible to avoid the use of the A/V node (F441) or the Multichannel Matrix (F441M), if three junctions (MAX 2 IU + 1 TK risers or 1 IU + MAX 2 TK risers) are not exceeded in total from the clamps. It can also be used as additional power supply (1 - 2 output) for the local power supply of the preset internal units or entrance panels (in this case it is not possible to use other outputs). The device is electronically protected against overload and short circuit. It is a SELV double insulation safety device. The installation must be made in compliance with current regulations. The device must not be configured.  WARNING: the (IU BUS), (TK BUS) and (SCS) outputs can be used at the same time respecting the total maximum absorption of 1.2 A.  WARNING: Disconnect the power supply for 5 minutes after overload or short circuit.
1	346040	Power supply for 2 WIRES audio systems in 6 DIN modular enclosure. Power supply 110 – 240 Vac @ 50-60 Hz. The output provides 26 Vdc low rated voltage, and a maximum rated current of 600 mA and it is protected on the PRI side (with fuse) against overload and short circuit.

It is a SELV double insulation safety device. 346030 Mini power supply with integrated video adapter to make small 2-WIRES video systems (intercom). 2 DIN modular enclosure. Power supply 230 Vac @ 50-60 Hz. The output provides 27 Vdc


continuous low voltage, with maximum current of 600 mA and it is protected on the PRI side (with fuse) against overload and short circuit. It is a SELV double insulation safety device.

346020 Additional power supply to be used to supply the set up entrance panels and internal units locally. 2 DIN modular enclosure. Power supply 230 Vac @ 50-60 Hz. The output provides 27 Vdc continuous low voltage, with maximum current of 600 mA and it is protected on the PRI side (with fuse) against overload and short circuit. It is a SELV double insulation safety device.

Pack	Item	Video mixers
1	F441	Audio video node in 6-DIN modular enclosure set up with 4 input terminals and 4 output terminals. Can connect up to 4 source devices (entrance panels or cameras) in input and up to 4 2-WIRES video risers in output. The device must be used with the system power supply 346000. It must be used as an alternative to the audio video adapter 346830
		System interfaces
1	346850	Apartment interface in 4 DIN modular enclosure. Can interface a dedicated apartment video door system with local CCTV, sound system and control of the Home automation applications to a 2-WIRES riser. The device must be configured using physical configurators
1	346851	System expansion interface in 4 DIN modular enclosure. Can double the length of the entrance panel-internal unit line, create risers with independent sound and expand the performance of the apartment system. The device must be configured using physical configurators

SYSTEM accessories Range









₩WW.BTICINO.COM

#### 2 WIRES SYSTEM

#### SYSTEM ACCESSORIES

#### Accessories













Pack	Item	Interfaces with other BTicino systems
1	346150	8/2-WIRES interface in 6 DIN modular enclosure. Can make mixed video door entry systems (8-WIRES digital backbone/2- WIRES risers). The device must be configured using physical configurators
1	349410	Analogue/2 WIRES interface in 4 DIN modular enclosure. Can interface a dedicated apartment 2-WIRE video door entry system with cameras and control of the MyHOME applications to an analogue riser, digital 8-WIRES, audio TERSYSTEM and VIDEOPORTER 2000.
		DIN actuators
1	346210	Relay actuator in 2 DIN modular enclosure. Can switch on lights, open gates, repeat the call on bells (MOD=SLA) or control other devices from the video internal units. The device must be configured using physical configurators

346230 Door lock relay actuator in 2 DIN modular enclosure. Can supply power and activate an electrical door lock.
The device must be configured using physical configurators

using physical configurators

346260 Timed door lock relay actuator in 4 DIN modular enclosure. Can switch on lights, open gates or manage electro-magnetic door locks, timed door opening and door lock status (with NC contact).

The device must be configured







Pack	Item	Devices in basic enclosure
1	346841	Floor shunt with 4 outputs Can make 2-WIRES video door entry systems with star wiring distribution. The device automatically adapts the video signal. Its small size means it can also be placed inside the flush-mounted box
1	347400	Interface for the conversion of the coaxial signal into a 2 WIRES BUS signal. It can be used to connect to the BUS of the 2 WIRES video door entry system a camera with coaxial video output powered at 12 Vdc, with maximum absorption 150 mA and 1 Vpp video output (75 $\Omega$ ). The device must be configured using physical configurators
		Wiring accessories
1	346870	2 WIRES video amplifier. In video systems wired using non-twisted wires, where the distance between the entrance panels and the internal unit exceeds 50 metres, it enables increasing such distance to up to 100 metres
1	346250	Relay module for gate opening to be used with LINEA 2000, LINEA 3000, MINISFERA and SFERA pushbutton panels. Can open door locks (NOT managed by BUS) by means of the entrance panel
5	3499	Line terminator. To be used to terminate the riser or apartment line, when the last installed device is not fitted with line closing micro switch
1	354000	Flat cable for the connection of several SFERA NEW and SFERA ROBUR pushbutton modules. Length 470 mm











Pack	Item	Universal speaker unit and expansion module
1	346991	The universal speaker unit can be used to install the 2 WIRES audio system in new or refurbished systems, where pushbutton panels of other manufacturers are present or required (mail boxes, patterned brass, compact sheet metal units, etc.), preset for a traditional speaker module (e.g. 2659N). The universal speaker unit has, as base, contacts for the connection of 8 call keys; to make systems with more keys (up to 56 using the 346000 power supply and up to 24 with the 346010 power supply one or more key expension modules must be used (1 every 8 pushbuttons).
1	346992	Expansion module for connecting more than 8 call keys to item 346991 - max. 6 modules (56 calls max.) with power supply 346000. Max. 2 modules (24 calls max.) with power supply 346010
		Cable for systems
1	336904	Specific cable for 2 WIRES video door entry applications with 2 twisted conductors. It can be installed in underground piping, in accordance with standards (CEI 20-13 and CEI 20-14). It ensures the best performance in video systems (higher distance between EP and Handset when compared with other cables). 200 m coil
		Configurators (package of 10 pieces)
10		Configurator 0
10	3501/1	Configurator 1
10 10	3501/2 3501/3	Configurator 2 Configurator 3
10	3501/3	Configurator 4
10	3501/5	Configurator 5
10	3501/6	Configurator 6
10	3501/7	Configurator 7
10	3501/8	Configurator 8
10 10	3501/9 3501/IMP	Configurator 9 Configurator JMP
10	330 I/3IVII	Configurator kit
1	3501K	Configurator kit consisting of: - 10 pieces for each type of configurator from 0 to 9 - 2 blue removable 8-clamp connectors - 2 green removable 2-clamp connectors - 1 configurator connection tool (3502) - 1 plastic screwdriver

90 | DOOR ENTRY SYSTEMS | CATALOGUE | 91

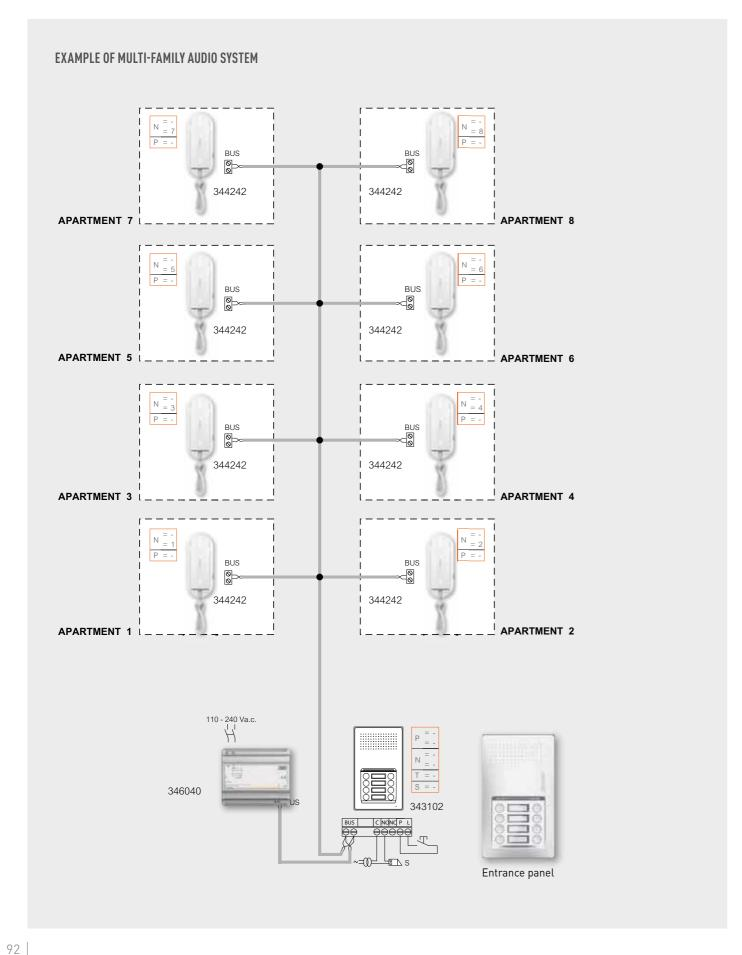
₩WW.BTICINO.COM



2 WIRES SYSTEM

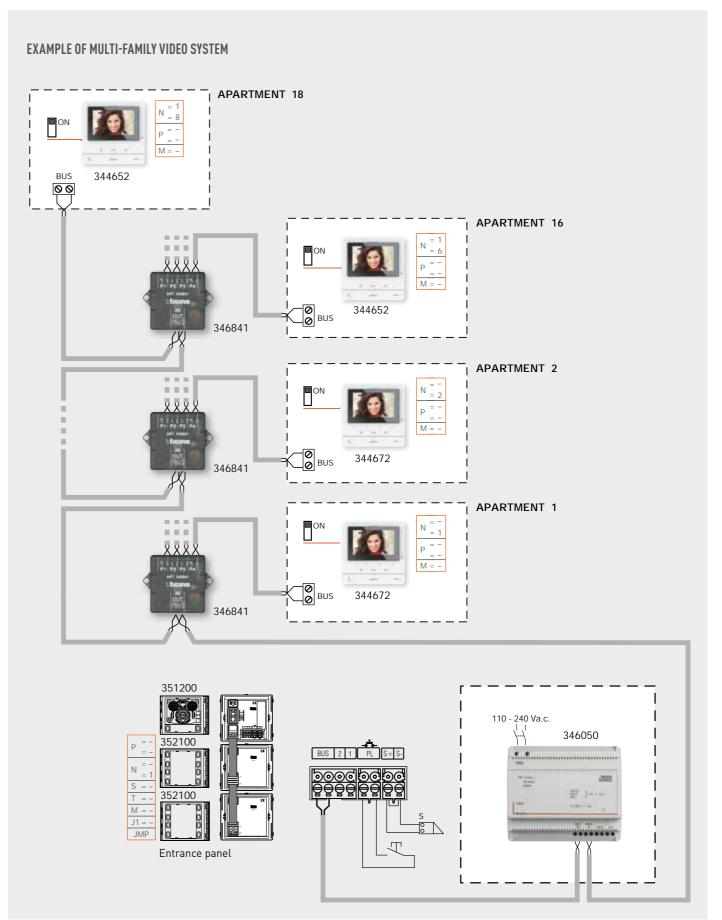
#### WIRING DIAGRAM EXAMPLES

#### Audio system



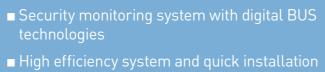
#### Video system





# D45 THE HIGH-PERFORMANCE SYSTEM





- to the use of cat.5e UTP cables and RJ45 connections
- Call, doorbell, conversation, monitor, unlock, network and alarms functions



Audio Intercom

1 2 mc 3 m/ 4 on 5 m 6 m

From II to Dears

[C 0, 18

entrance panel



Switchboard operation as a comprehensive alarm management device: alarm receipt, recording and storage functions.

#### **INSTALLATION OF UP TO:**

4000

Apartments

800

Handsets

80

per riser

Entrance panels per riser

16

Switchboards

100

Riser shunts

1 km

Distance for colour video installation

#### **COMPLEXES WITH LARGE NUMBER OF APARTMENTS**

Anti-tamper function on all indoor handsets Possibility to connect an additional camera to the switchboard Intercom between all the apartment of the riser SOS pushbutton on all indoor handsets Lift control function

| DOOR ENTRY SYSTEMS | CATALOGUE |



# D45 SYSTEM

## THE MAIN **DEVICES**

ENTRANCE PANEL

DIGITAL COLOUR ENTRANCE PANEL

10 CALL PUSHBUTTONS ENTRANCE PANEL

20 CALL PUSHBUTTONS ENTRANCE PANEL

SMALL ENTRY PANEL COLOR

Outdoor video pushbutton panel with camera. It can be used to call the video handsets and to activate the associated door lock. Available in various look and installation models.









322031



322020

Colour video	•	•	•	•
Finishes / Colours	Zamak	Zamak	Zamak	Aluminium
Wall mounted installation				•
Flush mounted installation	•	•	•	
Pushbutton call		•	•	•
Digital call	•			
Door lock release with keypad	•			
Power supply	30 Vdc	30 Vdc	30 Vdc	12 Vdc
Horizontal resolution camera	540 TV lines	540 TV lines	540 TV lines	420 TV lines
Protection index	IP54	IP54	IP54	IP54
Protection index against mechanical impact	IK07	IK07	IK07	IK07
Max. number of calls	4000	10 up to 100 with additional pushbutton modules	20 up to 100 with additional pushbutton modules	1



VIDEO HANDSETS

COLOUR HANDS FREE 7" ALARM

COLOUR HANDS FREE 7"

COLOUR HANDS FREE 3.5"

Audio and video handsets for the audio and video reception of entrance panel calls. Using the available icons, the advanced devices can be used to manage the video door entry system functions and the home automation fund in١ inst







functions. Available in various look and	-	IONES.	- 9	
installation models.	322050	322052	321060	
Colour video	•	•	•	
Handsfree	•	•	•	
Finishes / Colours	White	White	White	
Display	7" 480x234	7" 480x234	3.5" 320x240	
Memory function				
Slot SD Card				
Alarm management	•			
SOS function	•	•	•	
Door lock release	•	•	•	
Scrolling EP activation	•	•	•	
Intercom	•			
Power supply	30 Vdc	30 Vdc	30 Vdc	
Type of installation	Wall mounted	Wall mounted	Wall mounted	

#### **ENTRANCE PANELS**









322020

Pack Item Single call small video entrance panel

Double verified intercom calls

Surface-mounting

322020 Aluminium alloy single call small entrance panel to be installed in one-family systems or as private entrance panel in multifamily systems.

Touch-sensitive pushbutton for calling indoor handsets and direct conversation.

Pack Item Digital call colour entrance panels Zamak digital call entrance panel with keyboard,

322031

LCD display and colour camera. Equipped with door lock release and burglar alarm notification. Configuration screen menu and software upgrade without the need to dismantle the device. Flush-mounting installation (flush-mounting box sold

with the street panel) 322010 Without addresses list 1

322030

322011 With addresses list

#### Nameplate module

322012 Zamak nameplate module to install at the side of the digital call entrance panel Item 322011 to insert the list of residents or customised messages. Easy insertion / replacement of nameplates. Flush-mounting installation (flush-mounting box supplied)

#### Pushbutton call colour street panels

Zamak pushbutton entrance panel with pushbuttons colour camera. Flush-mounting installation (flush-mounting box supplied)

322030 With 10 call pushbuttons 322031 With 20 call pushbuttons

NOTE: Wall flush-mounted box available on demand, please contact us

#### INTERNAL UNITS











Hands-free colour internal units Pack 322052 For standard video entry functions
Hands-free colour internal unit with 7" TFT LED
(16/9 format), SOS function, door lock release and scroling EP activation For standard video door entry functions plus Intercom Equipped for standard video door entry functions plus intercom with other internal units, direct call to the switchboard, SOS pushbutton and possibility of direct connection with alarm sensors. 12 different ringtones. Wall-mounting

322050 Hands-free slim colour internal unit with alarm function, with 7" TFT LED backlit screen (16/9

Pack	Item	Hands-free colour internal units
1	321060	For standard video door entry functions plus direct call Hands-free colour internal unit with 3.5" TFT LED backlit screen. Equipped for standard video door entry functions plus direct call to the switchboard and entrance panel camera activation. 12 different ringtones. Wall-mounting
		Audio handset internal unit
1	322040	Handset audio internal unit, equipped for standard door entry system functions. Possibility to connect an external SOS call switch. Wall-mounting.
		Switchboard
1	323001	Table-top switchboard unit with high resolution 7" LCD display with graphic icons. Able to communicate with internal units, entrance panels and other devices. Manages incoming calls and alarms. Possibility to save up to 1000 calls and alarms and to directly connect an external coax camera. Equipped with 12 shortcut pushbuttons for direct

access of calls and services

#### Dimensional data

MODEL NAME	ITEM	DIMENSIONS (mm)
Entrance panel with call address list	322010 / 322011	325 x 125 x 44,5
Single call small video entrance panel	322020	141 x 108 x 31
10 Call pushbuttons entrance panel	322030	325 x 125 x 63
20 Call pushbuttons entrance panel	322031	325 x 125 x 63
Targa module	322012	325 x 125 x 44,5

#### **Dimensional data**

MODEL NAME	ITEM	DIMENSIONS (mm)
3.5" Handsfree internal unit	321060	158 x 165 x 29
Audio handset internal unit	322040	141 x 91 x 34
7" hands-free internal unit with alarm	322050	175 x 260 x 23
7" hands-free internal unit	322052	155 x 225 x 29
Porter switchboard	323001	290 x 170 x 165

| DOOR ENTRY SYSTEMS | CATALOGUE | 99 98 WWW.BTICINO.COM



D45 SYSTEM

#### SYSTEM ACCESSORIES













323009



Floor shunt 323002 This is used to convert video signals on the BUS to transfer mode and then distribute them to the connected internal units. To be installed between floors.

Each floor shunt can be connected to 4 internal units. DIN rail installation

Riser shunt

323003 Used to connect the riser BUS and system BUS in order to obtain BUS separation. Transfer signals and switch between video and

audio channels.
Video transfer distance can be increased by setting the gain adjustment dip switch. DIN rail installation

323004 Entrance panel video mixer
Device can mix signals coming from 5 entrance panels. Video transfer distance can be adjusted by setting the gain adjustment dip switch. DIN rail installation

Power supply

323005 System power supply unit able to supply power on the data communication cable and simultaneously provide impedance matching for the audio channel.
Protected against short circuits: in case of DC
output short circuit, the device will switch to
protected mode.
Once the problem has been resolved, it will return to

normal status automatically.
Can also be set up to operate as an auxiliary

power supply. Wall-mounting

2-way video splitter
323007 Device splits the BUS signal into two channels

where the video signal can only be transferred from input to output.
Provides compensation to the two channels

separately and adapts the video signal output from the street panel for different distances via settings.

Mainly used in riser systems to divide the riser. BUS into several channels to adapt the cabling. DIN rail

Pack	Item	System accessories (continued)
6	323008	Basic apartment interface Device must be used in apartments with 2 or 3 internal units. Interface must be installed between the floor shunt (Item 323002) and the internal units. DIN rail installation
4	323009	Apartment interface Device used to expand the number of internal units and add a small street panel. Each device can connect 5 internal units and 1 street panel, providing the intercom function and call or monitor function of the street panel. DIN rail installation
2	323011	<b>D45/IP interface</b> IP interface which can be connected to the D45 SYSTEM and BTicino 2 wire/IP System in order to create mixed installations.

DIN rail installation





)23	3468

Pack	Item	System accessories (continued)
	323015	Door lock accessory Operates electric door locks, particularly the commonly used 12 V cathode locks. When the opening current of an anode lock is over 1 A, this device is also required to operate anode locks. It is generally connected to the street panel to obtain the door lock release control signal. Possible to open door locks by means of external manual switches. Selection of the type of electric door lock release via the jumper configuration line. DIN rail installation

Pack	Item	System accessories (continued)
4	323017	<b>Lift control interface</b> For integrating the D45 system with the elevator system. Possibility to manage the elevator directly from the internal unit
4	323019	System expansion interface Extends the riser system when the number of internal units installed on the riser exceeds the limit of 400. The interface can increase this limit to 800 handsets This device is also used to adjust the video gains and improve video transmission quality. DIN rail installation
1	323020	Configuration tool Configuration kit consisting of: - SF2 configuration software - Tool interface - Serial extension cable - Flat cable
4	323023	Small entrance panel video mixer Interface for the installation of several small entrance panels for each internal unit or for each apartment. Permits to install 4 small entrance panels. By using more than one accessory in series, it's possible to install more than 4 entrance panels
1	346858	<b>D45 to BTicino 2-wire interface</b> Switch-over interface to install the BTicino 2-wire door entry system inside the apartment. DIN rail installation

#### Dimensional data

MODEL NAME	ITEM	DIMENSIONS (mm)
Floor shunt	323002	72 x 105 x 33
Riser shunt	323003	106 x 105 x 33
Entrance panel video mixer	323004	72 x 105 x 33
Power supply	323005	167,5 x 161 x 85
2 Branches video splitter	323007	72 x 105 x 33
Basic apartment interface	323008	72 x 105 x 33
Apartment interface	323009	141 x 105 x 33
D45/IP interface	323011	90 x 175 x 60

#### Dimensional data

MODEL NAME	ITEM	DIMENSIONS (mm)
Door lock accessory	323015	72 x 105 x 33
Lift control interface module	323017	141 x 105 x 33
System expansion interface	323019	106 x 105 x 33
Configuration tool kit	323020	48 x 48
SEP video mixer	323023	141 x 105 x 33
D45/2-wire interface	346858	72 x 105 x 33

| DOOR ENTRY SYSTEMS | CATALOGUE | 101 100 WWW.BTICINO.COM

#### D45 SYSTEM

#### SYSTEM ACCESSORIES



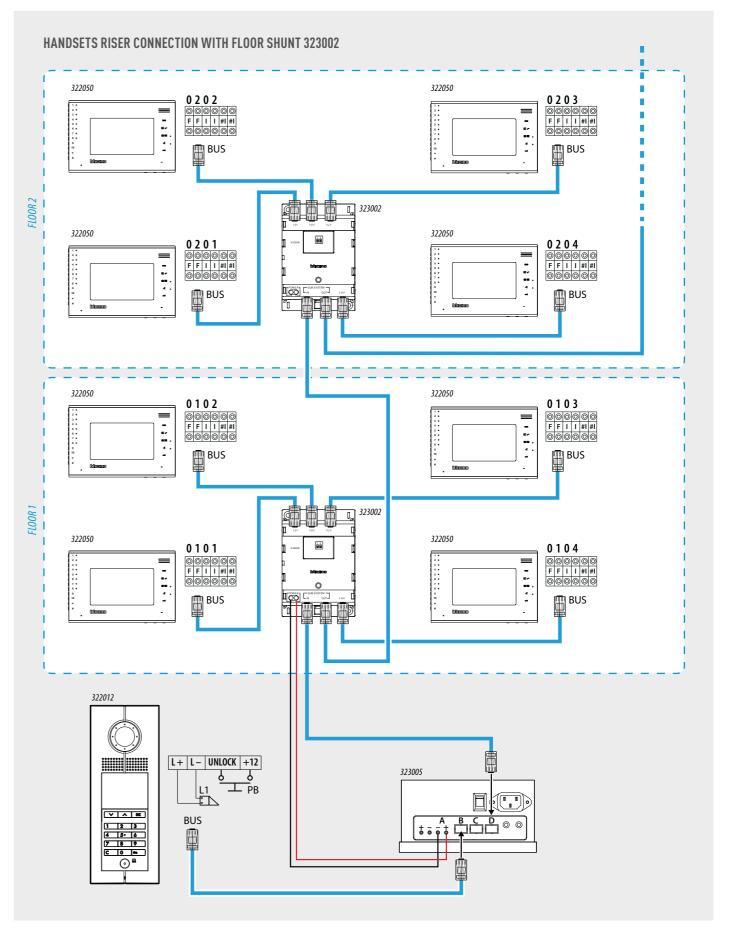
Pack	Item	Configurators
		Accessories for pabx switchboard
10	3501/0	Configurator 0
10	3501/1	Configurator 1
10	3501/2	Configurator 2
10	3501/3	Configurator 3
10	3501/4	Configurator 4
10	3501/5	Configurator 5
10	3501/6	Configurator 6
10	3501/7	Configurator 7
10	3501/8	Configurator 8
10	3501/9	Configurator 9
10	3501/JMP	Configurator JMP
		Configurator kit
1	3501K	Configurator kit consisting of:  - 10 pieces for each type of configurator from 0 to 9  - 2 blue removable 8-clamp connectors  - 2 green removable 2-clamp connectors  - 1 configurator connection tool (3502)  - 1 plastic screwdriver

#### WIRING DIAGRAM EXAMPLE

#### Video system

BT-3501K



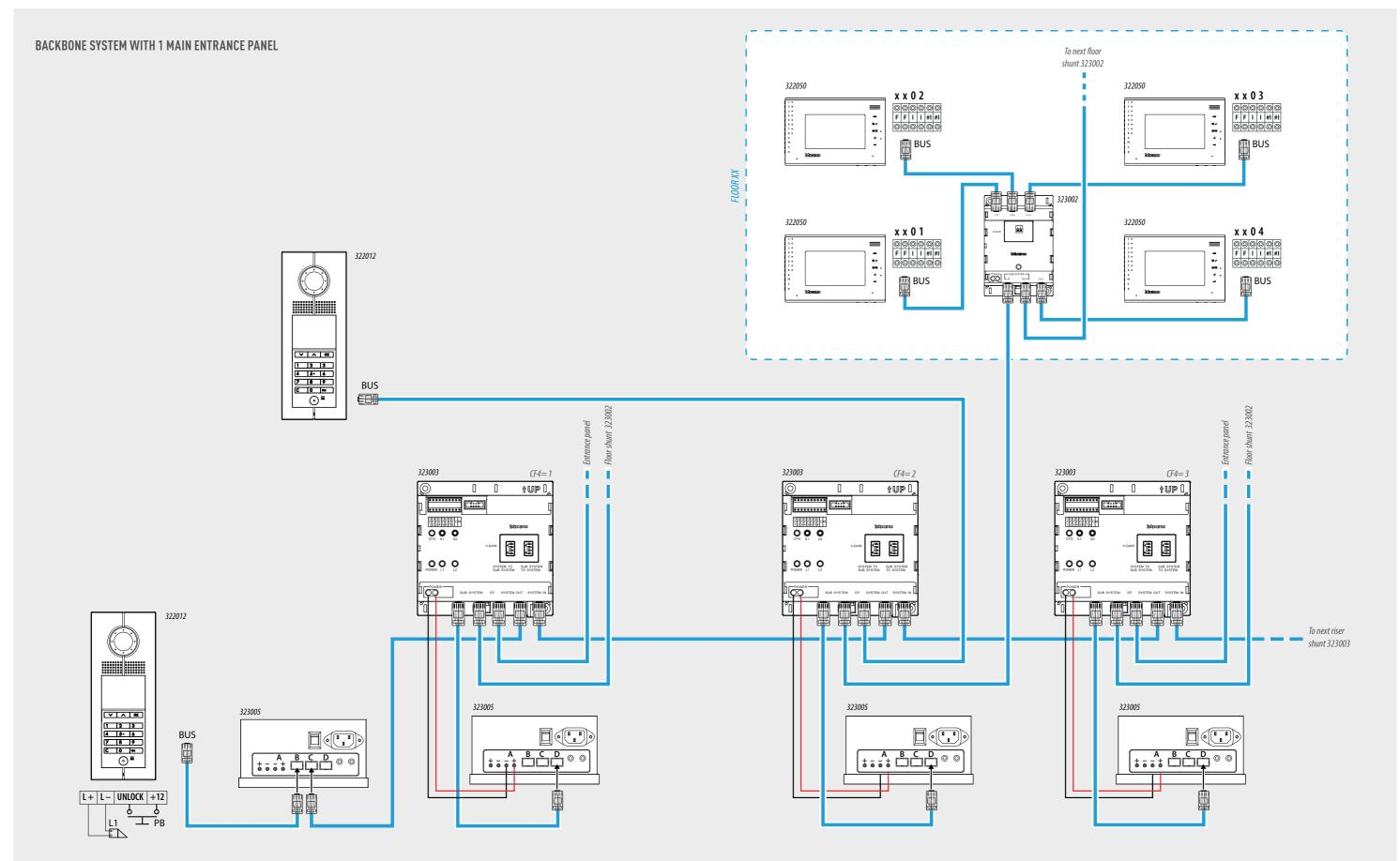


#### WIRING DIAGRAM EXAMPLE

Video system

104





₩WW.BTICINO.COM

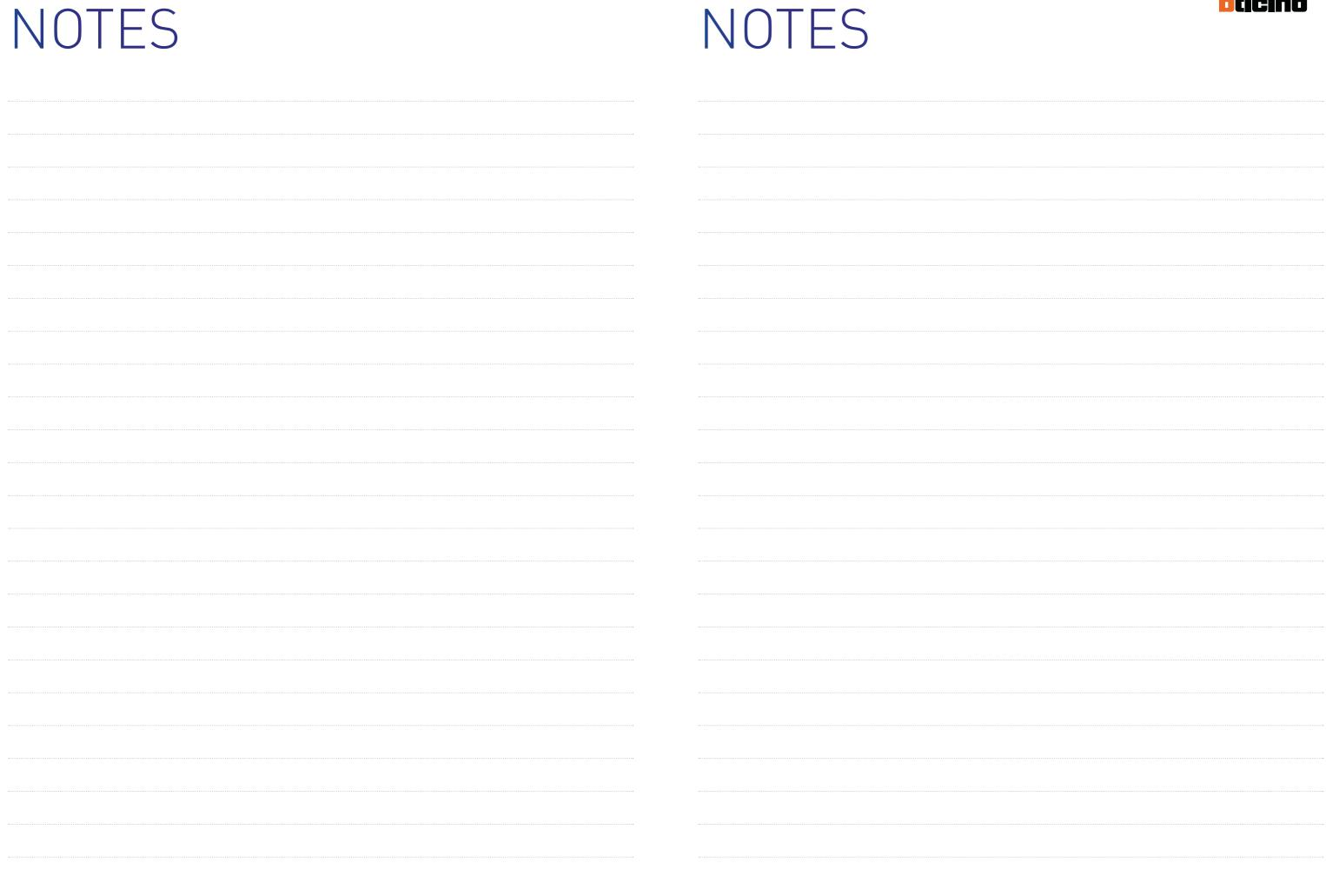


# Pre-sale software



YouDiagram is the Legrand group pre-sale software for the design and configuration of 2 WIRE and D45 VIDEO DOOR ENTRY systems. Intended for professionals to use at the design and costing stages for the installation, design and selection of the devices, as well as for configuration and validation of the system current absorption. The You Diagram software can be downloaded for free from the website

www.bticino.com









#### **Legrand Australia**

Building 4 Nexus Industry Park 43-47 Lyn Pde Prestons NSW 2170 1300 369 777

www.legrand.com.au

#### **Legrand New Zealand**

106-124 Target Road Glenfield Auckland 0627 New Zealand 0800 476 009

www.legrand.co.nz